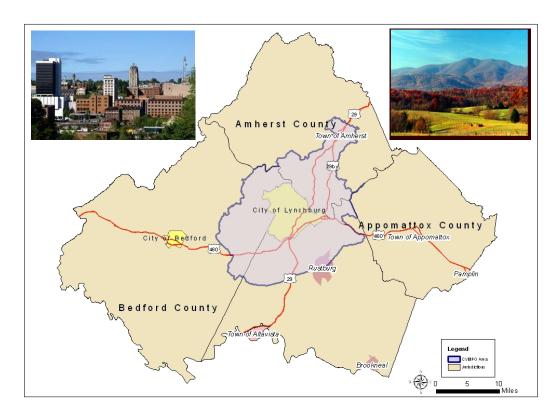
CENTRAL VIRGINIA TRANSPORTATION IMPROVEMENT PROGRAM FISCAL YEARS 2012-2015



Prepared by the Region 2000 Local Governmental Council for the Central Virginia Metropolitan Planning Organization with cooperative assistance from the Virginia Department of Transportation, the Virginia Department of Rail & Public Transportation, the Lynchburg Regional Airport, the Greater Lynchburg Transit Company, the City of Lynchburg, the Counties of Amherst, Bedford and Campbell, and the Town of Amherst through their participation on the Transportation Technical Committee.

This document was funded in part by the Federal Highway Administration, the Federal Transit Administration, the Virginia Department of Transportation and the Virginia Department of Rail and Public Transportation.

CENTRAL VIRGINIA

TRANSPORTATION IMPROVEMENT PROGRAM

FISCAL YEARS 2012 - 2015

(CVTIP FY 2012 - 2015)

TABLE OF CONTENTS

SECTION 1: NARRATIVE	1-1
INTRODUCTION	1-1
REGIONAL CONSENSUS	
CVTIP FY2012 - 2015 FORMAT	1-2
PROJECT CHART SUMMARY	1-5
GLOSSARY OF TERMS	1-7
SECTION 2: FINANCIAL PLAN	2-1
INTRODUCTION	
METROPOLITAN PROJECT SELECTION OVERVIEW	2-2
FUNDING SOURCES AND RATIOS	
HIGHWAY FUNDING PROGRAMS	2-4
TRANSIT FUNDING PROGRAMS	2-6
FINANCIAL ASSUMPTIONS	
FUNDING SOURCES – ESTIMATES AND COMMITMENTS	2-7
SECTION 3: CENTRAL VIRGINIA TRANSPORTATION IMPROVEMENT PROGRAM	3-0
Primary Projects	3-1
Secondary Projects	3-2
Urban Projects	3-3
Miscellaneous Projects	3-4
Project Groupings	3-5
SECTION 4: TRANSPORTATION IMPROVEMENT PROGRAM FOR PUBLIC	
TRANSPORTATION & TRANSPORTATION DEMAND MANAGEMENT (TDM)	
PROJECTS	4-0
TRANSPORTATION IMPROVEMENT PROGRAM FOR PUBLIC TRANSPORTAT	ION &
TDM PROJECTS CHART	4-1
SECTION 5: 6-YEAR AIRPORT PROJECTS GRANT FUND	5-0
AIRPORT PROJECTS GRANT FUND: SUMMARY OF APPROPRIATIONS	5-1
AIRPORT PROJECTS GRANT FUND: FINANCING PLAN	5-2

APPENDICES:

Appendix A: Projects By Grouping Appendix B: Resolution Of Adoption And Statement Of Certification

SECTION 1: NARRATIVE

INTRODUCTION

The Central Virginia Transportation Improvement Program (CVTIP) is the Central Virginia Metropolitan Organization's (CVMPO) mechanism for allocating its limited transportation resources among the various needs of the area. It is a four—year program that addresses the immediate funding needs for transportation systems management (TSM) and operations. It also addresses the immediate funding needs for the transportation projects drawn from the Virginia Department of Transportation's Six-Year Improvement Program, the Greater Lynchburg Transit Company programs, Lynchburg Regional Airport's Capitol Improvement Plans and the Central Virginia Long Range Transportation Plan Year 2035.

The fiscal year for the CVTIP FY2012-2015 begins on October 1, 2011 and is applicable until September 30, 2015. The projects that are currently listed in the draft Central Virginia Transportation Improvement Program Fiscal Years 2012 - 2015 (CVTIP FY2012-2015) are the projects from the CVTIP FY 2009-2012 that have not yet been closed out, and new projects for which VDOT expects to receive funding. Activities listed for the Greater Lynchburg Transit Company and Lynchburg Regional Airport are projects and programs to receive federal obligations over the coming four-year period.

The Long Range Transportation Plan, required by federal law, is the document that directs transportation decisions over a minimum 20 year horizon. The TIP represents the programmed implementation of selected recommendations from the CVMPO's most recently adopted Long Range Transportation Plan. The projects listed in the TIP encompass bridge rehabilitation and replacement, roadway widening, computerized signal systems, roadway construction, intersection improvements and public transit capital and operating expenditures, and airport expenditures. Through the projects listed in the TIP, the CVMPO member jurisdictions and the State and Federal transportation agencies hope to create a more effective transportation system to serve the Lynchburg area.

REGIONAL CONSENSUS

The production of the TIP is the culmination of the transportation planning process and represents a consensus among state, regional, and local officials as to projects selected for implementation. A project's inclusion in the TIP signifies regional agreement on the priority of the project and establishes eligibility for federal funding.

After the TIP is approved by the CVMPO, it is submitted to the Virginia Department of Transportation (VDOT) for inclusion in the Statewide Transportation Improvement Program (STIP), which is then submitted to Federal Highway Administration (FHWA) and Federal Transit Administration (FTA) for approval. The inclusion of projects from the Long Range Transportation Plan into the TIP is based on the priority listing developed in that plan (which is revised as conditions warrant) and modified by financial constraints. Once projects are listed in the TIP, they may be amended or deleted as conditions warrant.

The agencies involved in the development this program, through their participation on the Central Virginia Metropolitan Planning Organization and its Transportation Technical committee are:

- The Virginia Department of Transportation the City of Lynchburg
- The Virginia Department of Rail & Public Transportation
- Lynchburg Regional Airport
- Greater Lynchburg Transit Company

- Amherst County
- Bedford County
- Campbell County
- The Town of Amherst

In keeping with the CVMPO's efforts to encourage public participation in the planning process, the CVMPO held a public hearing on April 21, 2011 at 4:00 p.m. to receive changes, suggestions and comments pertaining to the CVTIP.

CVTIP FY2012 - 2015 FORMAT

The CVTIP FY2012 has a similar format to the CVTIP FY2009-2012. The format of this document divides federally funded and regionally significant non-federally funded projects into Primary, Secondary and Urban Systems, and Grouped Projects, the project chart information and the project format. Projects that require more than the minimum environmental impact statement are grouped by their system: Primary, Secondary and Urban. Projects that require only the basic environmental impact statement (Categorical Exclusion or less) are grouped into project categories according to their funding category

- Primary: two-to-six-lane roads that connect cities and towns with each other and with interstates.
- Secondary: local connector or county roads. These generally are numbered 600 and above; and
- Urban: roads that are located in cities, rather than Counties.

A categorical exclusion is the lowest level of environmental analysis and documentation that may be required under the National Environmental Protection Agency (NEPA) regulations.

A categorical exclusion is granted to projects that:

- Do not induce significant impacts to planned growth or land use for the area;
- Do not require the relocation of significant numbers of people;
- Do not have a significant impact on any natural, cultural, recreational, historic or other resource;
- Do not involve significant air, noise, or water quality impacts;

- Do not have significant impacts on travel patterns; Or
- Do not otherwise, either individually or cumulatively, have any significant environmental impacts.

The projects that qualify for categorical exclusions are grouped into seven categories listed below.

- A. <u>Bridge Rehabilitation/Replacement/Reconstruction</u>: This group includes bridge construction projects such as bridge or drainage structure rehabilitation, reconstruction, or replacement when said work is on or adjacent to the same alignment.
- B. <u>Rail</u>: This group includes projects for rail / highway grade crossing improvements, regardless of funding source. Examples include improvements to warning devices or crossing surfaces and construction of grade separation to replace existing at-grade railroad crossings at the same location.
- C. <u>Safety/ITS/Operational Improvements</u>: This group would include safety improvement projects such as:
 - i. Those qualifying for HES/HISP finding, shoulder improvements, increasing sight distance, traffic control devices, guardrails, median barriers;
 - ii. Pavement resurfacing/rehabilitation or pavement marking;
 - iii. Fencing or lighting improvements;
 - iv. Intersection channelization / signalization / reconfiguration projects;
 - v. Traffic calming,
 - vi. Improvements to crossovers or clear zones;
 - vii. Addition/extension of turn lanes,
 - viii. Extensions of acceleration/deceleration lanes, drainage improvements, etc.
 - ix. This group would also include reconstruction or minor widening on or adjacent to same alignment (no increase in capacity), improvements to and modernization of rest areas, toll facilities, and weigh stations;
 - x. Intelligent Transportation System (ITS) activities; or traffic operations improvement projects; etc.
- D. <u>Transportation Enhancement/Byway/Non-Traditional Transportation Projects:</u> This group includes projects with scopes of work eligible for funding under the transportation enhancement program national scenic byway programs, regardless of finding source. Examples include:
 - i. Construction of interpretive pull-offs and overlooks;
 - ii. Rehabilitation / restoration / reconstruction of historic buildings;
 - iii. Tourist welcome centers;
 - iv. Transportation museums;
 - v. Pedestrian / bicycle facilities; and

- vi. Wildflower plantings.
- E. <u>Preventive Maintenance and System Preservation</u>: This group includes the following examples of eligible work:
 - i. Area wide programs for cleaning of drainage facilities, corrosion protection activities, and highway sign face cleaning;
 - ii. Any corrective restorative, resurfacing, or rehabilitative / reconstruction of highway pavement which extends the service life of the pavement; and
 - iii. Retrofitting of dowel bars; and Shoulder pulling and wedging for pavement edge drop-off mitigation.
- F. <u>Preventive Maintenance for Bridges</u>: This group includes the eligible bridge activities outlined in the December 20, 2005 memorandum (i.e. seal/replace/reconstruction of joints, deck overlays, painting, catholic protection, debris removal, retrofit of fracture critical members and fatigue prone details, and some concrete repairs). Includes bridge safety inspections.
- G. <u>Traffic and Safety Operations</u>: This group includes signs, traffic signals, pavement markings and markers, guardrail, replacement/preventative maintenance of roadway lighting, maintenance/replacement/upgrade of traffic calming devices, etc.

The projects in these groups are listed individually in Appendix A.

The information on the project charts include only that which is required to be listed by Federal law. The individual project listing on the VDOT Six Year Improvement Program website (www.syip.virginiadot.org) still shows all of the information that has been taken out of the CVTIP FY2012-2015 project chart.

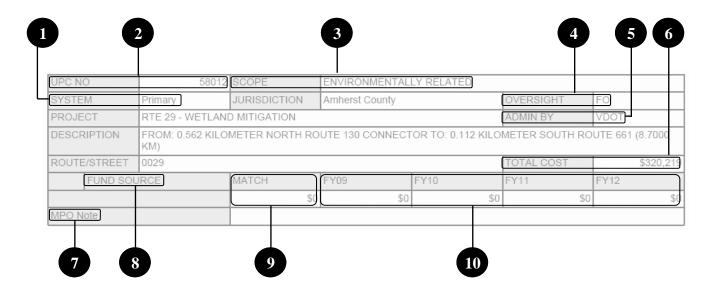
Previously when any of the phase years or money allocated for a project changed, a new listing had to be sent to the Metropolitan Planning Organization (MPO), and the MPO had to give approval, in the form of an administrative adjustment, before the state could act upon the change. By not listing the phase schedule, the MPOs do not have to make those administrative adjustments whenever a date is changed, accelerating the project development cycleThe information is still listed in the Six Year Improvement Program website, which can be viewed at www.syip.virginiadot.org.

For an explanation of the items listed in the project charts, please refer to the next section entitled *Project Chart Summary*.

PROJECT CHART SUMMARY

Each project listing in the TIP has an information chart. The information for the projects listed in the Primary, Secondary and Urban categories appears in the chart format shown below. Project group listing charts and the associated project detail from Appendix A is shown on the following page. These project listings are provided to the MPO by the Virginia Department of Transportation. Definitions for the numbered terms appear in the corresponding Glossary of Terms table.

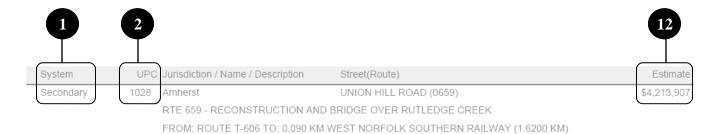
Primary, Secondary and Urban Category Project Chart



Project Group Listings Chart

		dge Rehabilitation/Rep	lacement/Reconstru	iction		
ROU	TE/STREET				TOTAL COST	\$25,312,30
	FUND SOURCE		FY09	FY10	FY11	FY12
PE	MG/EB AC CONVERSION	\$10,002	\$0	\$0	\$0	\$40,00
	STP AC CONVERSION	\$60,100	\$0	\$0	\$91,920	\$148,48
PE TO	DTAL	\$70,102	\$0	\$0	\$91,920	\$188,48
PE A	C	\$47,122	\$0	\$188,487	\$0	(
RW	BR AC CONVERSION	\$18,450	\$73,800	\$0	\$0	
	STP	\$29,076	\$0	\$116,302	\$0	9
	STP AC CONVERSION	\$36,520	\$20,714	\$125,364	\$0	9
RW T	OTAL	\$84,045	\$94,514	\$241,666	\$0	
CN	BR	\$36,475	\$145,901	\$0	\$0	
	EB	\$21,428	\$85,710	\$0	\$0	9
	MG/EB AC CONVERSION	\$51,737	\$0	\$64,322	\$63,071	\$79,55
	STP AC CONVERSION	\$359,584	\$0	\$385,712	\$521,181	\$531,44
CN T	OTAL	\$469,224	\$231,611	\$450,034	\$584,252	\$610,99
CN A	C	\$0	\$1,220,197	\$0	\$0	9

Grouped Projects Chart shown in Appendix A



GLOSSARY OF TERMS

Object	Term	Definition						
1	System	Indicates which system, program, or mode of transportation the project falls within: Interstate, Primary, Secondary, Urban, Rail, Transportation Enhancements, or Miscellaneous						
2	UPC No (Universal Project Code)	Number assigned to each project at its conception and remains with the project until completion						
3	Scope	This is a br	rief statement regardi	ng the nature	of the project.			
4	Federal Oversight Indicator (FO and NFO)	FO: Indicates Federal Oversight in the project construction contracting and management NFO: Indicates No Federal Oversight in the construction contracting and management issues and does not affect the standard environmental review process for transportation projects. All federally funded transportation projects must include the required environmental documents regardless of whether or not there is federal oversight in the construction contracting and management phase of a project.						
5	Admin By	The agency project.	that is administrating	g the project o	or a phase of the			
6	Total Cost	The summa	tion of all chares to t	the project for	all phases.			
7	MPO Note	This is a pla project	ace where the MPO c	can insert furt	her explanation for a			
			program which is thect. FHWA funding					
		AC	Advance Construction Funds	M	Urban Funds			
8	Fund Source	AC Conversion Breakdown of the allocated amount of the advance construction (AC) MG/EB Equity Bonus Funds						
		BR	Bridge Replacement Funds	NHS	National Highway System Funds			

GLOSSARY OF TERMS

Object	Term	Definition			
		BR-OS	Bridge off System Funds for Secondary Road Projects	PPTA	Public Private Transportation Act of 1995
		CM	Congestion Mitigation and Air Quality Funds	RRP	Railway-Highway Crossing Funds
		ЕВ	Equity Bonds	RSTP	Regional Surface Transportation Program
		EN	Transportation Enhancement Funds	S	State Construction Funds Only
		HES	Hazard Elimination Funds	STP	Surface Transportation Program Funds
		HSIP	Highway Safety Improvement Program Funds	STP/RR	Surface Transportation Program and Railroad Funds
		НМО	Highway Maintenance & Operating Funds	STP- Statewide	Surface Transportation Program Funds
		HPD	TEA-21 High Priority Funds	TDM	Transportation Demand Management
		IM	Interstate Maintenance Funds	VTA	Virginia Transportation Act of 2000
9	Match	80-20 i.e. the For a full ch	ne federal governmen	nt reimburses ments, please	some sort; most often 80% of the total cost. e refer to the <i>Funding</i> ocument.
10	Current and Future Obligation	_	for the indicated phanding source	ase of work p	rovided by the
11	Grouping	information	ne group in which the about the groups, pl nis document.		
12	Estimate	The cost est of the proje	timate reflects the cu	rrent estimate	e for the listed phase

Agencies	Agencies								
CVMPO (MPO)	Central Virginia Metropolitan Planning Organization	GLTC	Greater Lynchburg Transit Company						
FAA	Federal Aviation Administration	MPO	Metropolitan Planning Organization						
FHWA	Federal Highway Administration	VDOT	Virginia Department of Transportation						
FTA	Federal Transit Administration	VDRPT	Virginia Department of Rails and Public Transportation						

Other Abbrev	viations		
CFR	Code of Federal Regulations	RTE	Route
CE	Categorical Exclusion	RW	Right-of-Way
CN	Construction	SAFETEA- LU	Safe, Accountable, Flexible, Efficient Transportation Equity Act – A Legacy for Users, Signed August 10, 2005
FO, NFO	Federal Oversight, No Federal Oversight	SOPS	Standard Operating Procedures
FY	Funding Year	TEA-21	Transportation Equity Act for the 21st Century; Passed June 9, 1998
HWY	Highway	TDM	Transportation Demand Management
ISTEA	Intermodal Surface Transportation Efficiency Act of 1991	TIP	Transportation Improvement Program
ITS	Intelligent Transportation System	ТО	Total Project Cost
PE	Preliminary Engineering	TSM	Transportation System Management
PRC		UPC	Universal Project Code

Some important points to remember when interpreting the data in the project listing charts:

- The TIP deals with fiscal years, not calendar years. As such, the project listing charts summarize planned expenditures for October 1 to September 30. Fiscal year 2012 begins on October 1, 2011.
- Expenditures for known programs that did not have specific projects identified at the time
 this document was developed are not shown, however, they will be amended into the
 program when the projects are identified.
- Federal Allocations federal allocations include the congressionally-designated High Priority Projects Program of TEA 21 and Demonstration projects of pre-TEA 21 authorizations, as well as funds passed out at the discretion of the U. S. Secretary of Transportation. These funds are typically provided for a very specific project or use. The federal discretionary projects are often not known until during the fiscal year in which they are received and may need to be amended into the TIP when they are determined.

SECTION 2: FINANCIAL PLAN

INTRODUCTION

The Safe, Accountable, Flexible, Effective Transportation Equity Act: A Legacy for Users' (SAFETEA-LU) planning regulation 23 CFR 450.324(h) specifies the inclusion of a financial plan in the TIP that shows how the projects or project phases identified can reasonably be expected to be implemented, with the available public and private revenues. TIP projects or project phases are required to be consistent with the long range plan and must be fully funded in the TIP. To the extent that funding is available or shall be reasonably available, priority projects or project phases have been cooperatively selected for inclusion. VDOT, VDRPT, Greater Lynchburg Transit Company, Lynchburg Regional Airport, and the Central Virginia MPO have cooperatively developed financial forecasts for the TIP based on the latest official planning assumptions and estimates of revenue(s) and cost(s). The financial information is given by funding category for the projects listed and expected to be implemented during the 4-year period beginning Fiscal Year 2012.

Some projects listed in the TIP may show \$0 for planned obligations. There are several reasons this may occur and include:

- Project is complete; awaiting closeout
- Subsequent phases beyond 4 years
- Information only, funding being pursued or the project is privately funded
- Project to be funded from [category] group funding

In addition to construction projects, financial projections have also been made to show revenues for maintaining and operating the region's highway and transit systems during the same 4-year period. Funded TIP actions typically include, but are not limited to:

- transportation studies
- ground transportation system improvement projects (fixed-guide, highway, bicycle, pedestrian, commuter lots, etc)
- public transit systems and services, including the components of coordinated human service mobility plans
- system maintenance (monitoring, repair and/or replacement of system facilities and support sites; snow removal; mowing; painting; rest area or weigh station sites; etc)
- system operations (ITS-TSM applications; traffic operations such as signalization, signal coordination, ramp meters, or message signs; roadside assistance; incident management; for the urbanized TMAs, their Congestion Management Process activities; VDOT traffic management centers; bridge-tunnel management; toll road or congestion pricing management; etc)

METROPOLITAN PROJECT SELECTION OVERVIEW

In metropolitan planning areas, transportation projects selected for federal funding in the TIP must be consistent with the approved Constrained Long-Range Plan (CLRP) for the Central Virginia Metropolitan Planning Organization. In addition, the State Transportation Improvement Program (STIP) submitted by the Commonwealth to FTA and FHWA must be consistent with all the metropolitan TIPs.

Interstate Maintenance, Bridge, National Highway System, Statewide STP, Safety, Enhancement, and FTA Section 5310 (elderly and disabled paratransit capital projects)

Within this regulatory framework of metropolitan cooperation, the Commonwealth Transportation Board (CTB) has lead responsibility for selecting and programming federally funded Interstate Maintenance, Bridge, National Highway System, Statewide (non-metropolitan) STP, Safety, Enhancement, and certain FTA Section 5310 projects. Local governments have lead responsibility for selecting projects within the urban and secondary roadway systems. The CTB adopts the Six-Year Program on an annual basis. The Six-Year Program (SYP) includes the Six-Year Improvement Program (SYIP) and the Secondary Six-Year Program (SSYP). These programs are developed by evaluation of existing and future needs based upon statewide and regional plans and projections, priorities for implementation of the transportation plan, and public comment on transportation priorities. Projects listed in the Six-Year Program are updated to reflect the latest revenue estimates, project costs, changes in priorities, and federal and state laws. Criteria used in selecting proposed projects and in developing project priorities include:

- Conformance to the MPO adopted transportation plan and study area local governments/agencies plans and programs;
- SAFETEA-LU planning factors;
- Provision of funding for previously programmed projects in need of additional funds;
- Comments received as part of the MPO Public Involvement Process;

FUNDING SOURCES AND RATIOS

The projects described in the TIP for Fiscal Years 2012-2015 are listed by system or grouping. Listed below in *Table 1: Funding Sources and Funding Ratios* the various categories through which the projects in this TIP are funded and their match requirement. The state and local jurisdictions supply the matching funds for applicable projects.

	TABLE 1: FUNDING SOURCES AND FUNDING RAT	IOS	
	En 11 11 11 2	Ratio of	Matching Funds
Agency	Eligibility Category Source	Federal	State/Local
Virginia Department of Transportation (VDOT)	(S) State Funded		100%
	(BR) Federal- Aid Bridge Replacement	80%	20%
		100%	0%
	(CM) Congestion Mitigation	90%	10%
		80%	20%
	(HES) Hazard Elimination Funds	90%	10%
Federal Highway Administration (FHWA)	(I) Interstate Completion Funds	90%	10%
	(IM) Interstate Maintenance Funds	90%	10%
	(IR) Interstate 4-R Funds	90%	10%
	(All I) Notional Highway Cyatana Funda	90%	10%
	(NH) National Highway System Funds	80%	20%
	(RRS) Rail Highway Grade Separation Funds	90%	10%
	(RS) Rural Secondary Funds	75%	25%
	(S) State Funded	0%	100%
	(STP) Surface Transportation Funds	80%	20%
	(Sec.16) Capital Assistance for Elderly and Disabled	80%	20%
	(Sec. 3) Transit Capital Funds	80%	20%
Federal Transit	(Sec. 9) Transit Capital and/or Operating Funds	0070	
Administration (FTA)	Capital 1	80%	20%
	Operation 2	50%	50%
	(AIP) Airport Improvement Program Funds		
Federal Aviation	Terminal Development	90%	10%
Administration (FAA)	All Other Projects	+	10%
	All Other Flojects	90%	1070
	State/Local Funding	90%	10%
	Most Projects	80%	20%
Virginia Department of			State 100%
Aviation (VDA)	Terminal Development		(Public Areas)
			Local 100%
			(Leased Areas)

^{*} Depends on type of work being done.

^{1.} State capital contribution varies depending upon the number of projects submitted statewide. State maximum share is 19%.

^{2.} State provides assistance for administrative cost up to 50% of local share. For fuel, tires, and maintenance cost, the state provides up to 95% of local share.

The TIP funding summary tables, *Table 2: Federal Funding Categories Statewide for Fiscal Years 2012-2015* and *Table 3: Supplemental Central Virginia MPO Highway Improvement Revenues FY 2012-2015*, summarize, by year and by funding source, the revenue amounts estimated and committed for fiscal year 2012-2015. These tables include expenditures and estimated revenues expected from each funding source and show that the program is financially constrained by year.

The information in the funding summary tables is based on the total funds available, which consists of annual allocations of funds including any State and local matching dollars. There is a reasonable expectation that these revenue sources will all become available and committed to the project phase during the programmed year of the TIP. The following provides a general overview of funding programs utilized in the development of the TIP.

HIGHWAY FUNDING PROGRAMS

- Bridge Rehabilitation and Replacement / Bridge Off-System Funds Program (BR/BROS) program provides funding for bridge improvements. Eligibility for funding is based on a rating of bridge condition by VDOT as a candidate for upgrading.
- Congestion Mitigation and Air Quality (CMAQ) funds are used for projects that reduce criteria air pollutants regulated from transportation-related sources. Eligible projects include transit improvements, traffic flow improvements, ride sharing programs, pedestrian and bicycle improvements, vehicle inspection and maintenance programs, travel demand management etc. [Not applicable]
- *DEMO* The federal transportation acts include demonstration, priority, pilot, or special interest projects in various Federal-aid highway and appropriations acts. These projects are generically referred to as "demonstration" or "demo" projects, because Congress initiated this practice of providing special funding for these projects to demonstrate some new or innovative construction, financing, or other techniques on specific projects.
- The Equity Bonus (EB/MG) formerly known as Minimum Guarantee, the equity bonus ensures that each State receives a specific share of the aggregate funding for major highway programs, with every State guaranteed at least a specified percentage of that State's share of contributions to the Highway Account of the Highway Trust Fund. Major highway programs include Interstate Maintenance, National Highway System, Bridge, Surface Transportation Program, Highway Safety Improvement Program, Congestion Mitigation and Air Quality Improvement, Metropolitan Planning, Appalachian Development Highway System, Recreational Trails, Safe Routes to School, Rail-Highway Grade Crossing, Coordinated Border Infrastructure programs, and Equity Bonus itself, along with High Priority Projects.
- The Interstate Maintenance (IM) program provides funding for resurfacing, restoring, rehabilitating and reconstructing (4R) most routes on the National System of Interstate and Defense Highways. Funding for this program is subject to the overall Federal-aid obligation limitation. The Commonwealth Transportation Board (CTB) administers these programs.

- The National Highway System Program (NHS) provides funding for improvements to rural and urban roads that are part of the NHS, including the Interstate System and designated connections to major intermodal terminals. Under certain circumstances, NHS funds may also be used to fund transit improvements in NHS corridors. Projects can be funded only if they are on the National Highway System, which is established by Congress.
- *Non-Federal* Any funding that does not come from federal sources is grouped into the non-federal funding category.
- Regional Surface Transportation Program (RSTP) provides funding for a broad range of capacity, operational, and congestion mitigation related improvements. Projects include road widening, rehabilitation, transit capital, research, environmental enhancements, intelligent transportation systems, planning, and others. [Not applicable]
- Safe Routes to School Program (SRTS) is a competitive grant program to enable and encourage children to safely walk and bicycle to school. Funds can be used for infrastructure improvements and educational programs.
- The Safe, Accountable, Flexible, Efficient Transportation Equity Act: A Legacy for Users (SAFETEA-LU) is the federal transportation bill that provides federal transportation funding to each state. The SAFETEA-LU funding category refers to funding earmarks that Congress included in the legislation for specific projects. This funding can only be used for the project(s) for which it is earmarked.
- The Surface Transportation Program (STP) provides flexible funding that can be utilized
 on any project located on a roadway that is classified higher than a minor collector.
 Projects eligible for funding under this program include construction, reconstruction, and
 rehabilitation, and bridge projects on any public road. Local STP funds are designated as LSTP.
- The Transportation Enhancements Program (TE) funds have been made available for bicycle and pedestrian facilities through the Surface Transportation Program of the TEA-21. A 10% set aside from each state's allocation of STP funds must be used for Transportation Enhancement activities. Projects are available for funding on a statewide competition basis for enhancement grants. The Enhancement program includes a set aside for the Roadscapes Program, which provides funding for local jurisdictions to apply for landscaping projects on state and federally maintained rights-of-way.

TRANSIT FUNDING PROGRAMS

- Section 5307 Federal Transit Administration formula grants for transit capital and operating assistance in urbanized areas.
- Section 3037 Federal Transit Administration funds for Job Access and Reverse Commute grants to provide low-income individuals job access transportation.
- Section 5309 Federal Transit Administration discretionary grant funding for capital assistance for major bus related construction or equipment projects.
- Section 5310 Federal Transit Administration funds for private and non-profit organizations providing mass transportation services for the elderly and disabled.
- *Non-Federal* Any funding that does not come from federal sources is grouped into the non-federal funding category.

FINANCIAL ASSUMPTIONS

The TIP financial plan is federally required to include only committed and/or reasonably available transportation funding sources. In air quality nonattainment or maintenance areas, projects in the first two years are limited to those for which funds are available or committed. The estimates on funding sources and costs are based on reasonable financial principles and recent information. The financial estimates for both revenues and costs are given in year of expenditure dollars, and reflect growth and inflation factors.

VDOT costs estimates are from the VDOT Project Cost Estimating System. For projects not administered by the state, cost estimates are developed cooperatively through the MPO or responsible local government. Maintenance and construction program financial planning assumptions used for the FY 2012-2015 TIP are consistent with assumptions and distribution methodology used for the 2035 Transportation Plan. Financial assumptions include:

- 1) Maintenance allocations will increase 4% annually.
- 2) Federal revenue annual growth is forecasted at the rate of increase in taxable gallons of gas as estimated by the Virginia Department of Taxation, which is 2.05%.
- 3) After the HB3202 bond issuance period has ended, it is assumed that there will be \$300 million of new bond revenue, with its associated debt, each year beyond 2017 that will be distributed in the same manner as was the previous bond proceeds.
- 4) It is assumed that future federal reauthorizations will follow the current funding scheme and base levels. Revenue figures are based on VDOT's FY 2009 2013 Six-Year Financial Plan. VDOT's FY 2012-2015 will become available in April of 2011.

FFY12 Working STIP 4/19/2011 11:29:25 AM

TABLE C : Lynchburg MPO FEDERAL FUNDING CATEGORIES STATEWIDE FISCAL CONSTRAINT OF YEAR

Highway Projects FFY 2012 - 2015

	FFY	2012	FFY	2013	FFY	2014	FFY	2015	TO	TAL
Fund Source	Estimated Revenue	Proposed Commitment								
Federal										
BR/BROS	\$1,144,404	\$1,144,404	\$95,970	\$95,970	\$0	\$0	\$55,328	\$55,328	\$1,295,702	\$1,295,702
EB/MG	\$2,791,703	\$2,791,703	\$1,863,576	\$1,863,576	\$0	\$0	\$0	\$0	\$4,655,279	\$4,655,279
EN	\$144,670	\$144,670	\$0	\$0	\$0	\$0	\$0	\$0	\$144,670	\$144,670
PUBLIC LANDS	\$141,676	\$141,676	\$0	\$0	\$0	\$0	\$0	\$0	\$141,676	\$141,676
RAIL	(\$46,753)	(\$46,753)	\$0	\$0	\$0	\$0	\$0	\$0	(\$46,753)	(\$46,753)
SAFETEA-LU	\$4,813	\$4,813	\$0	\$0	\$0	\$0	\$0	\$0	\$4,813	\$4,813
STP	\$7,386,707	\$7,386,707	\$3,537,280	\$3,537,280	\$0	\$0	\$0	\$0	\$10,923,987	\$10,923,987
Subtotal Federal	\$11,567,220	\$11,567,220	\$5,496,826	\$5,496,826	\$0	\$0	\$55,328	\$55,328	\$17,119,374	\$17,119,374
Other										
Non-Federal	\$13,818,751	\$13,818,751	\$865,961	\$865,961	\$0	\$0	\$0	\$0	\$14,684,712	\$14,684,712
State Match	\$3,768,531	\$3,768,531	\$1,374,208	\$1,374,208	\$0	\$0	\$13,832	\$13,832	\$5,156,571	\$5,156,571
Subtotal Other	\$17,587,282	\$17,587,282	\$2,240,169	\$2,240,169	\$0	\$0	\$13,832	\$13,832	\$19,841,283	\$19,841,283
Total	\$29,154,502	\$29,154,502	\$7,736,995	\$7,736,995	\$0	\$0	\$69,160	\$69,160	\$36,960,657	\$36,960,657
Federal - AC (1)										
BR	(\$125,342)	(\$125,342)	\$0	\$0	\$0	\$0	\$0	\$0	(\$125,342)	(\$125,342)
MG/EB	\$1,821,698	\$1,821,698	\$0	\$0	\$0	\$0	\$0	\$0	\$1,821,698	\$1,821,698
STP	\$3,268,952	\$3,268,952	\$0	\$0	\$0	\$0	\$0	\$0	\$3,268,952	\$3,268,952
Subtotal Federal - AC (1)	\$4,965,308	\$4,965,308	\$0	\$0	\$0	\$0	\$0	\$0	\$4,965,308	\$4,965,308
Multiple MPOs - Federal (3)										
EB/MG	\$240,000	\$240,000	\$0	\$0	\$0	\$0	\$0	\$0	\$240,000	\$240,000
STP	\$4,873,712	\$4,873,712	\$45,000	\$45,000	\$0	\$0	\$0	\$0	\$4,918,712	\$4,918,712
Subtotal Multiple MPOs - Federal (3)	\$5,113,712	\$5,113,712	\$45,000	\$45,000	\$0	\$0	\$0	\$0	\$5,158,712	\$5,158,712
Multiple MPOs - Other (3)										
State Match	\$601,523	\$601,523	\$5,000	\$5,000	\$0	\$0	\$0	\$0	\$606,523	\$606,523
Subtotal Multiple MPOs - Other (3)	\$601,523	\$601,523	\$5,000	\$5,000	\$0	\$0	\$0	\$0	\$606,523	\$606,523

FFY12 Working STIP 4/19/2011 11:29:25 AM FFY 2012 - 2015

	FFY	2012	FFY	2013	FFY	2014	FFY 2015		TOTAL	
Fund Source	Estimated Revenue	Proposed Commitment								
Statewide - Federal (4)										
BR/BROS	\$51,002,946	\$51,002,946	\$52,580,173	\$52,580,173	\$67,177,442	\$67,177,442	\$65,942,659	\$65,942,659	\$236,703,220	\$236,703,220
EB/MG	\$43,722,507	\$43,722,507	\$43,714,398	\$43,714,398	\$44,848,088	\$44,848,088	\$44,726,657	\$44,726,657	\$177,011,650	\$177,011,650
IM	\$21,507,444	\$21,507,444	\$28,171,292	\$28,171,292	\$30,594,510	\$30,594,510	\$43,017,379	\$43,017,379	\$123,290,625	\$123,290,625
MISCELL (4)	\$0	\$0	\$0	\$0	\$0	\$0	\$0	\$0	\$0	\$0
NHS	\$37,258,195	\$37,258,195	\$51,100,023	\$51,100,023	\$56,678,360	\$56,678,360	\$69,578,755	\$69,578,755	\$214,615,333	\$214,615,333
STP	\$38,815,155	\$38,815,155	\$38,969,034	\$38,969,034	\$39,123,440	\$39,123,440	\$39,992,860	\$39,992,860	\$156,900,489	\$156,900,489
TRANSIT (3)	\$0	\$0	\$0	\$0	\$0	\$0	\$0	\$0	\$0	\$0
TRANSIT EB/MG (7)	\$0	\$0	\$0	\$0	\$0	\$0	\$0	\$0	\$0	\$0
Subtotal Statewide - Federal (4)	\$192,306,247	\$192,306,247	\$214,534,920	\$214,534,920	\$238,421,840	\$238,421,840	\$263,258,310	\$263,258,310	\$908,521,317	\$908,521,317

- (1) AC -- Advance Construction -- Funding Included in Federal Category based on year of AC Conversion.
- (2) CMAQ/RSTP includes funds for TRANSIT projects.
- (3) Multiple MPO Category Funding to be obligated in Multiple MPO Regions.
- (4) Statewide Category Funding to be obligated Statewide for projects as identified.

Lynchburg MPO

Primary Projects

UPC NO	8880	SCOPE MAJOR WIDENING				
SYSTEM	Primary	JURISDICTION	Bedford County		OVERSIGHT	NFO
PROJECT	RTE 221 - DEVELO	P TO 4 LANES(PE	& RW ONLY)		ADMIN BY	VDOT
DESCRIPTION	DESCRIPTION FROM: 0.80 KILOMETER WEST NORFOLK SOUTHERN RAILROAD TO: 0.89 KI (WEST OF FOREST) (4.7580 KM)					ROUTE 663
ROUTE/STREET	0221				TOTAL COST	\$6,711,273
FUND SOL	JRCE	MATCH	FY12	FY13	FY14	FY15
PE AC		\$0	\$252,256	\$0	\$0	\$0
RW AC		\$0	\$1,137,726	\$0	\$0	\$0
MPO Note						

UPC N	0	57581	SCOPE	SCOPE MAJOR WIDENING					
SYSTEM Primary JURISDICTION Bedford County						OVERSIGHT	NFO		
PROJE	PROJECT RTE 221 - DEVELOP TO 4 LANES					ADMIN BY	VDOT		
DESCF	RIPTION	FROM: 0.80 KM WE	ST OF NORFOLK	SOUTHERN RAILRO	DAD TO: 0.238 KM E	AST OF ROUTE 66	3 (3.6300 KM)		
ROUTE	STREET	0221				TOTAL COST	\$20,386,000		
	FUND SOU	RCE	MATCH	FY12	FY13	FY14	FY15		
CN	SAFETEA-I	_U	\$1,203	\$4,813	\$0	\$0	\$0		
CN AC			\$0	\$878,249	\$0	\$0	\$0		
MPO N	ote								

UPC N	10	64773	SCOPE	SAFETY/TRAFFIC	OPERS/TSM		
SYSTE	M	Primary	JURISDICTION	Lynchburg		OVERSIGHT	NFO
PROJE	CT	RTE 460 AND RTE	29			ADMIN BY	VDOT
DESC	RIPTION	FROM: 0.16 MILES	EAST OF ROUTE 5	01 TO: 1.47 MILES	EAST OF ROUTE 5	01 (1.3110 MI)	
ROUTI	E/STREET	RICHMOND HIGH	VAY (0460)			TOTAL COST	\$10,731,181
	FUND SOL	JRCE	MATCH	FY12	FY13	FY14	FY15
PE	STP		(\$99,388)	(\$397,553)	\$0	\$0	\$0
RW	EB		\$10,627	\$42,508	\$0	\$0	\$0
	STP		\$533,593	\$2,134,371	\$0	\$0	\$0
	STP AC CO	ONVERSION	\$469,743	\$0	\$1,878,970	\$0	\$0
RW TO	OTAL		\$1,013,962	\$2,176,879	\$1,878,970	\$0	\$0
RW AC			\$469,743	\$2,869,642	\$0	\$0	\$0
CN	CN STP \$723,873			\$2,895,490	\$0	\$0	\$0
MPO N	lote				•		

Lynchburg MPO

Primary Projects

UPC N	0	100023	SCOPE	New Construction F	Roadway	/				
SYSTE	M	Urban	JURISDICTION	Lynchburg		OVERSIGHT				
PROJE	CT	LYNCHBURG - OD	D FELLOWS/GREE	NVIEW - D/B DEVE	TIEW - D/B DEVELOPMENT ADMIN BY VDOT					
DESC	RIPTION	FROM: VARIOUS 1	O: VARIOUS							
PROG	RAM NOTE	TIP Amd to release	\$2,100,089 (STP/F)	FFY14 PE phase; a	dd \$71 (EB) FFY14	CN phase. CM 7-11	-14			
ROUTI	E/STREET	VARIOUS (0460)				TOTAL COST	\$2,600,000			
	FUND SOU	IRCE	MATCH	FY12	FY13	FY14	FY15			
PE	Federal - S	TP/F	(\$101,253)	\$0	(\$1,558,678)	\$377,813	\$0			
RW	Federal - El	В	\$18	\$0	\$0	\$71	\$0			
	Federal - S	TP/F	\$938	\$0	\$2,110,616	(\$2,106,864)	\$0			
RW TO	TAL		\$956 \$0 \$2,110,616 (\$2,106,793)							
MPO N	lote									

UPC N	10	105515 SCOPE New Construction Roadway						
SYSTE	EM	Urban JURISDICTION Lynchburg OVERSIGHT						
PROJE	ECT	RTE 29/460 - D/B IN	NTERCHANGE & EX	CTENSION (ODD FE	ELLOWS ROAD)	ADMIN BY	VDOT	
DESCI	RIPTION	FROM: VARIOUS T	O: VARIOUS					
PROG	RAM NOTE			Y14 and add \$604,9 THER) FFY14 CN pl		Y14 RW phase, relea	ase \$11,014,000	
ROUTI	E/STREET	VARIOUS (6029)				TOTAL COST	\$38,268,064	
	FUND SOU	IRCE	MATCH	FY12	FY13	FY14	FY15	
RW AC	Federal - A	С	\$0	\$0	\$0	\$604,940	\$0	
CN AC	Federal - A	С	\$0	\$0	\$0	\$37,663,124	\$0	
MPO N	lote				-			

Lynchburg MPO

Project Groupings

GROU	PING	Construction : Bridge Rehabilitation/Replacement/Reconstruction							
ROUT	E/STREET					TOTAL COST	\$30,764,679		
	FUND SOL	IRCE	MATCH	FY12	FY13	FY14	FY15		
PE	BR		\$113,932	\$455,728	\$0	\$0	\$0		
	STP		(\$4,121)	(\$16,482)	\$0	\$0	\$0		
PE TO	TAL		\$109,812	\$439,246	\$0	\$0	\$0		
PE AC	;		\$0	\$554,203	\$0	\$0	\$0		
RW	BR		\$110,319	\$385,946	\$0	\$0	\$55,328		
	STP		\$22,413	\$89,653	\$0	\$0	\$0		
RW TO	OTAL		\$132,732	\$475,599	\$0	\$0	\$55,328		
CN	BR		\$20,355	\$81,418	\$0	\$0	\$0		
	BR AC CO	NVERSION	\$23,993	\$0	\$95,970	\$0	\$0		
	EB		\$469,836	\$1,837,464	\$41,878	\$0	\$0		
	MG/EB AC	CONVERSION	\$455,425	\$0	\$1,821,698	\$0	\$0		
	STP		\$225,557	(\$95,113)	\$997,341	\$0	\$0		
CN TC	TAL		\$1,195,164	\$1,823,769	\$2,956,887	\$0	\$0		
CN AC	CN AC		\$479,417	\$1,917,668	\$0	\$0	\$0		
MPO N	Vote			•	-	•	-		

GROU	PING	Construction : Rail	onstruction : Rail							
ROUTE	STREET					TOTAL COST	\$1,013,947			
	FUND SOU	RCE	MATCH	FY12	FY13	FY14	FY15			
CN	STP/RR		(\$5,195)	(\$46,753)	\$0	\$0	\$0			
MPO N	ote									

GROU	IPING	· · · · · · · · · · · · · · · · · · ·							
ROUT	E/STREET								
	FUND SOL	JRCE	MATCH	FY12	FY13	FY14	FY15		
PE	Other		\$0	\$19,507	\$0	\$0	\$0		
	EB		\$60,000	\$240,000	\$0	\$0	\$0		
	HSIP		\$1,670	\$15,029	\$0	\$0	\$0		
	STP		(\$17,717)	(\$70,869)	\$0	\$0	\$0		
PE TO	TAL		\$43,953	\$203,667	\$0	\$0	\$0		
RW	HSIP		\$6,779	\$61,012	\$0	\$0	\$0		
	STP		\$150,065	(\$60,709)	\$660,969	\$0	\$0		
RW TO	OTAL		\$156,844	\$303	\$660,969	\$0	\$0		
RW A	0		\$0	\$931,133	\$865,961	\$0	\$0		
CN	Other		\$0	\$5,254	\$0	\$0	\$0		
	EB		\$227,933	\$911,731	\$0	\$0	\$0		
	HSIP		\$583,571	\$5,207,141	\$45,000	\$0	\$0		
	STP		\$599,439	\$2,397,755	\$0	\$0	\$0		
	STP/HES		(\$598)	(\$5,384)	\$0	\$0	\$0		
	STP/SRS		\$0	\$2,571,745	\$2,612,366	\$2,653,571	\$2,695,370		
CN TC	TAL		\$1,410,345	\$11,088,242	\$2,657,366	\$2,653,571	\$2,695,370		
CN AC	;		\$0	\$10,420,983	\$0	\$0	\$0		
MPO N	Note								

GROU	PING	Construction : Transportation Enhancement/Byway/Non-Traditional							
ROUT	ROUTE/STREET					TOTAL COST	\$3,222,452		
	FUND SOL	IRCE	MATCH	FY12	FY13	FY14	FY15		
PE	FLH		(\$24,655)	(\$98,620)	\$0	\$0	\$0		
	STP/EN		(\$40,908)	(\$163,631)	\$0	\$0	\$0		
PE TO	TAL		(\$65,563)	(\$262,251)	\$0	\$0	\$0		
CN	FLH		\$0	\$240,296	\$0	\$0	\$0		
	STP/EN		\$77,075	\$308,301	\$0	\$0	\$0		
CN TC	TAL		\$77,075	\$548,597	\$0	\$0	\$0		
CN AC	;		\$0	\$18,750	\$0	\$0	\$0		
MPO N	Vote					-			

GROU	PING	Maintenance : Prev	faintenance : Preventive Maintenance and System Preservation							
PROG	RAM NOTE	Funding identified to	ng identified to be obligated statewide as projects are identified.							
ROUTE	E/STREET					TOTAL COST				
	FUND SOU	RCE	MATCH	FY12	FY13	FY14	FY15			
CN	EB		\$0	\$35,777,196	\$35,570,454	\$36,500,546	\$36,170,426			
	IM		\$0	\$21,507,444	\$28,171,292	\$30,594,510	\$43,017,379			
	NH		\$0	\$24,401,935	\$37,922,357	\$43,171,252	\$55,733,970			
	STP		\$0	\$33,631,155	\$33,655,434	\$33,677,000	\$34,410,259			
CN TO	TAL		\$0	\$115,317,730	\$135,319,537	\$143,943,308	\$169,332,034			
MPO N	lote									

GROUI	PING	Maintenance : Prev	Maintenance : Preventive Maintenance for Bridges								
PROGI	RAM NOTE	Funding identified to	Inding identified to be obligated statewide as projects are identified.								
ROUTE	E/STREET					TOTAL COST					
	FUND SOU	RCE	MATCH	FY12	FY13	FY14	FY15				
CN	BR		\$0	\$51,002,946	\$52,580,173	\$67,177,442	\$65,942,659				
MPO N	lote					-					

GROU	PING	Maintenance : Traff	aintenance : Traffic and Safety Operations								
PROGI	RAM NOTE	Funding identified to	inding identified to be obligated statewide as projects are identified.								
ROUTE	STREET					TOTAL COST					
	FUND SOU	RCE	MATCH	FY12	FY13	FY14	FY15				
CN	EB		\$0	\$7,945,311	\$8,143,944	\$8,347,542	\$8,556,231				
	NH		\$0	\$12,856,260	\$13,177,666	\$13,507,108	\$13,844,785				
	STP		\$0	\$5,184,000	\$5,313,600	\$5,446,440	\$5,582,601				
CN TO	TAL		\$0	\$25,985,571	\$26,635,210	\$27,301,090	\$27,983,617				
MPO N	lote										

SECTION 4: TRANSPORTATION IMPROVEMENT PROGRAM
FOR PUBLIC TRANSPORTATION &
TRANSPORTATION DEMAND MANAGEMENT
(TDM) PROJECTS

	Previous Funding	FY 2012	FY 2013	FY 2014	FY 2015	Total FY 20	012-2015
STIP ID:	GLTC001	Title: Operating Assist		Recipient:	Greater Lynchburg	Fransit Company	7.702
FTA 5307 State		1,843 1,171	1,845 1,433	1,980 1,069	2,034 1,458	FTA 5307 State	5,131
Local		2,807	2,636	2,679	2,340	Local	10,462
Revenues Year Total:	_	1,228 7,049	1,391 7,305	1,135 6,863	1,259	Revenues Total Funds:	5,013 28,308
Description:	-	7,049	7,305	0,003	7,091	Total Punds:	20,300
STIP ID:	GLTC002	Title: Preventive Main	tenance	Recipient:	Greater Lynchburg	Flexible STP	
Flexible STP State	-					State	
Local	-					Local	
Year Total: Description:	-	-	-	-	-	Total Funds:	-
STIP ID:	GLTC006	Title: Replacement Ro	Illing Stock	Recipient:	Greater Lynchburg	Fransit Company	
Flexible STP	2,907	Titlo: Hopiacomont Ho	ming otook	467	-	Flexible STP	467
Federal Stimulus	4,298 581			86		Federal Stimulus	86
State Local	145			31	-	State Local	31
Year Total:	7,931	-	-	584	-	Total Funds:	584
Description:							
STIP ID:	GLTC010	Title: Expansion Rollin	na Stock	Recipient:	Greater Lynchburg	Francit Company	
Flexible STP	1,599	Title. Expansion Rolli	ig Otock	- Teopletic	Oreater Lynchiburg	Flexible STP	
FTA 5309	1,486					FTA 5309	
State Local	722 49			-		State Local	
Year Total:	3,856	-	-	-	-	Total Funds:	-
Description:							
STIP ID:	GLTC012	Title: Spare Parts, AC	M Items	Recipient:	Greater Lynchburg		
FTA 5309 Flexible STP	120	9	106	35	84	FTA 5309 Flexible STP	234
State	30	1	15	5	17	State	38
Local Year Total:	150	2 12	12 133	4	4	Total Funds:	22 294
Description:	150	12	133	44	105	Total Funds:	294
STIP ID:	GLTC013	Title: Bus Engineering	& Design of Admin B	Recipient:	Greater Lynchburg	Fransit Company	
FTA 5309	1,384					FTA 5309	
Flexible STP State	346	737 96	191 26			Flexible STP State	928 122
Local	-	89	21			Local	110
Year Total:	1,730	922	238	-		Total Funds:	1,160
Description: STIP ID:	GLTC014	Title: Bus Real Estate	Acquisition/Transfer (Center CN Recipient	Greater Lynchhurg	Fransit Company	
FTA 5309	960	Thio. Buo Hour Lotate	7 toquiottorii 1 tariotor	Sonior Ore Hoorpioni:	Croater Lynonizary	FTA 5309	
Flexible STP State	240			460		Flexible STP	460
	2-10			63 52		State	63 52
Local Year Total:	1,200	-		63 52 575	-	Local Total Funds:	52 575
Local	-	-		52	-	Local	52
Local Year Total: Description:	1,200			52 575		Local Total Funds:	52
Local Year Total:	-	Title: Passenger Shelt	ers	52 575	Greater Lynchburg	Local Total Funds:	52
Local Year Total: Description: STIP ID: Federal Stimulus Flexible STP	1,200 GLTC018	Title: Passenger Shelt	64	52 575 Recipient:	Greater Lynchburg	Total Funds: Transit Company Federal Stimulus Flexible STP	52 575 - 236
Local Year Total: Description: STIP ID: Federal Stimulus Flexible STP State	GLTC018 200	Title: Passenger Shelt 41 5	64	52 575 Recipient:	Greater Lynchburg	Transit Company Federal Stimulus Flexible STP State	52 575 - 236 36
Local Year Total: Description: STIP ID: Federal Stimulus Flexible STP State Local Year Total:	1,200 GLTC018	Title: Passenger Shelt	64	52 575 Recipient:	Greater Lynchburg 44 10 2	Total Funds: Transit Company Federal Stimulus Flexible STP	52 575 - 236
Local Year Total: Description: STIP ID: Federal Stimulus Flexible STP State Local	GLTC018 200	Title: Passenger Shelt 41 5 5	64 9 7	52 575 Recipient: 87 12	Greater Lynchburg 44 10 2	Total Funds: Fransit Company Federal Stimulus Flexible STP State Local	52 575 236 36 23
Local Year Total: Description: STIP ID: Federal Stimulus Flexible STP State Local Year Total: Description:	GLTC018 GLTC018 200	Title: Passenger Shelt 41 5 5 51	64 9 7 80	52 575 Recipient: 87 12 9 108	44 10 2 56	Local Total Funds: Fransit Company Federal Stimulus Flexible STP State Local Total Funds:	52 575 236 36 23
Local Year Total: Description: STIP ID: Federal Stimulus Flexible STP State Local Year Total: Description: STIP ID:	GLTC018 200 200 GLTC019	Title: Passenger Shelt 41 5 5	64 9 7 80	52 575 Recipient: 87 12 9 108	Greater Lynchburg 44 10 2	Local Total Funds: Iransit Company Federal Stimulus Flexible STP State Local Total Funds:	52 575 - 236 36 23 295
Local Year Total: Description: STIP ID: Federal Stimulus Flexible STP State Local Year Total: Description:	GLTC018 GLTC018 200	Title: Passenger Shelt 41 5 5 51	64 9 7 80	52 575 Recipient: 87 12 9 108	44 10 2 56	Local Total Funds: Fransit Company Federal Stimulus Flexible STP State Local Total Funds:	52 575 236 36 23
Local Year Total: Description: STIP ID: Federal Stimulus Flexible STP State Local Year Total: Description: STIP ID: Federal Stimulus Flexible STP State	GLTC018 200 200 GLTC019	Title: Passenger Shelt 41 5 5 51	64 9 7 80	52 575 Recipient: 87 12 9 108 Recipient: 1111 15	44 10 2 56	Local Total Funds: Fransit Company Federal Stimulus Flexible STP State Local Total Funds: Fransit Company Federal Stimulus Flexible STP Flexible STP State State State State	52 575 236 36 23 295
Local Year Total: Description: Federal Stimulus Flexible STP State Local Year Total: Description: STIP ID: Federal Stimulus Flexible STP Federal Stimulus	GLTC018 200 200 GLTC019	Title: Passenger Shelt 41 5 5 51	64 9 7 80	52 575 Recipient: 87 12 9 108 Recipient:	44 10 2 56	Local Total Funds: Fransit Company Federal Stimulus Flexible STP State Local Total Funds: Transit Company Federal Stimulus Flexible STP	52 575 - 236 36 23 295
Local Year Total: Description: Federal Stimulus Flexible STP State Local Year Total: Description: STIP ID: Federal Stimulus Federal Stimulus STIP ID: Federal Stimulus Flexible STP State Local	GLTC018 200 200 GLTC019	Title: Passenger Shelt 41 5 5 51	64 9 7 80 20 3	52 575 Recipient: 87 12 9 108 Recipient: 111 15 13	44 10 2 56	Local Total Funds: Fransit Company Federal Stimulus Flexible STP State Local Total Funds: Fransit Company Federal Stimulus Flexible STP Flexible STP State State State State	52 575 - 236 36 23 295 - 131 18 15
Local Year Total: Description: STIP ID: Federal Stimulus Flexible STP State Local Year Total: Description: STIP ID: Federal Stimulus Flexible STP State Local Year Total: Description:	GLTC018 200	Title: Passenger Shelt 41 5 5 5 51 Title: Shop Equipmen	64 9 7 80 20 3	52 575 Recipient: 87 12 9 108 Recipient: 111 15 13 139	Greater Lynchburg 44 10 2 56 Greater Lynchburg	Local Total Funds: Fransit Company Federal Stimulus Flexible STP State Local Total Funds: Fransit Company Federal Stimulus Flexible STP State Local Total Funds:	52 575 - 236 36 23 295 - 131 18 15
Local Year Total: Description: STIP ID: Federal Stimulus Flexible STP State Local Year Total: Description: STIP ID: Federal Stimulus Flexible STP State Local Year Total: Description: STIP ID: Federal Stimulus Flexible STP State Local Federal Stimulus STIP ID: Federal Stimulus FIP ID: Federal Stimulus Federal Stimulus Federal Stimulus	GLTC018 200	Title: Passenger Shelt 41 5 5 51	64 9 7 80 20 3	52 575 Recipient: 87 12 9 108 Recipient: 111 15 13 139	44 10 2 56	Local Total Funds: Fransit Company Federal Stimulus Flexible STP State Local Total Funds: Fransit Company Federal Stimulus Flexible STP State Local Total Funds: Transit Company Founds: Transit Company Founds: Transit Company Fransit Company	52 575 - 236 36 23 295 - 131 18 15
Local Year Total: Description: STIP ID: Federal Stimulus Federal Stimulus Local Year Total: Description: STIP ID: Federal Stimulus Flexible STP State Local Year Total: Description: STIP ID: Federal Stimulus Federal Stimulus STIP ID: Federal Stimulus Flexible STP	GLTC018 GLTC018 200	Title: Passenger Shelt 41 5 5 5 51 Title: Shop Equipmen	64 9 7 7 80 80 20 3 3 2 2 25	52 575 Recipient: 87 12 9 108 Recipient: 111 15 13 139	Greater Lynchburg 44 10 2 56 Greater Lynchburg	Local Total Funds: Iransit Company Federal Stimulus Flexible STP State Local Total Funds: Iransit Company Federal Stimulus Flexible STP State Local Total Funds: Iransit Company Federal Stimulus Flexible STP Foresit Company Federal Stimulus Flexible STP	52 575 - 236 36 23 295 - 131 18 15 164
Local Year Total: Description: STIP ID: Federal Stimulus Flexible STP State Local Year Total: Description: STIP ID: Federal Stimulus Flexible STP State Local Year Total: Description: STIP ID: Federal Stimulus Flexible STP Federal Stimulus Flexible STP Federal Stimulus Flexible STP Flexible STP Flexible STP State State	GLTC018 GLTC018 200	Title: Passenger Shelt 41 5 5 5 51 Title: Shop Equipmen	9 7 7 80 20 3 3 2 25 5 1	52 575 Recipient: 87 12 9 108 Recipient: 111 15 13 139	Greater Lynchburg 44 10 2 56 Greater Lynchburg	Local Total Funds: Federal Stimulus Federal Stimulus Flexible STP State Local Total Funds: Federal Stimulus Flexible STP Federal Stimulus Flexible STP State Local Total Funds: Fransit Company Federal Stimulus Flexible STP Flexible STP Federal Stimulus Flexible STP Federal Stimulus Flexible STP Flexible STP State	52 575 236 36 23 295
Local Year Total: Description: STIP ID: Federal Stimulus Federal Stimulus Local Year Total: Description: STIP ID: Federal Stimulus Flexible STP State Local Year Total: Description: STIP ID: Federal Stimulus Federal Stimulus STIP ID: Federal Stimulus Flexible STP	GLTC018 GLTC018 200	Title: Passenger Shelt 41 5 5 5 51 Title: Shop Equipmen	64 9 7 7 80 80 20 3 3 2 2 25	52 575 Recipient: 87 12 9 108 Recipient: 111 15 13 139	Greater Lynchburg 44 10 2 56 Greater Lynchburg	Local Total Funds: Iransit Company Federal Stimulus Flexible STP State Local Total Funds: Iransit Company Federal Stimulus Flexible STP State Local Total Funds: Iransit Company Federal Stimulus Flexible STP Foresit Company Federal Stimulus Flexible STP	52 575 - 236 36 23 295 - 131 18 15 164
Local Year Total: Description: Federal Stimulus Flexible STP State Local Year Total: Description: STIP ID: Federal Stimulus Flexible STP State Local Year Total: Description: STIP ID: Federal Stimulus Flexible STP State Local Year Total: Description: Federal Stimulus Flexible STP STIP ID: Federal Stimulus Flexible STP State Local Year Total: Description: Description: Description:	GLTC018 GLTC018 200	Title: Passenger Shelt 41 5 5 5 51 Title: Shop Equipmen	64 9 7 7 80 20 3 2 25 5 1 1 7 7	52 575 Recipient: 87 12 9 108 Recipient: 111 15 13 139 Recipient:	Greater Lynchburg 44 10 2 56 Greater Lynchburg	Transit Company Federal Stimulus Flexible STP State Local Total Funds: Fransit Company Federal Stimulus Flexible STP Federal Stimulus Flexible STP State Local Total Funds: Fransit Company Federal Stimulus Flexible STP Flexible STP State Local Total Funds: Fransit Company Federal Stimulus Flexible STP Flexible STP State Local Total Funds:	52 575 - 236 36 23 295 - 131 18 155 164
Local Year Total: Description: STIP ID: Federal Stimulus Flexible STP State Local Year Total: Description: STIP ID: Federal Stimulus Federal Stimulus Federal Stimulus STIP ID: State Local Year Total: Description: STIP ID: Federal Stimulus Federal Stimulus STIP ID: State Local Year Total: Description: STIP ID: State Local Year Total: Description:	GLTC018 GLTC018 200	Title: Passenger Shelt 41 5 5 5 51 Title: Shop Equipmen	64 9 7 7 80 20 3 2 25 5 1 1 7 7	52 575 Recipient: 87 12 9 108 Recipient: 111 15 13 139 Recipient:	Greater Lynchburg 44 10 2 56 Greater Lynchburg	Local Total Funds: Fransit Company Federal Stimulus Flexible STP State Local Total Funds: Fransit Company Federal Stimulus Flexible STP State Local Total Funds: Fransit Company Federal Stimulus Flexible STP State Local Total Funds: Fransit Company Federal Stimulus Flexible STP Local Total Funds: Fransit Company Federal Stimulus Flexible STP Local Total Funds:	52 575 - 236 36 23 295 - 131 18 15 164
Local Year Total: Description: Federal Stimulus Flexible STP State Local Year Total: Description: STIP ID: Federal Stimulus Flexible STP State Local Year Total: Description: STIP ID: Federal Stimulus Flexible STP State Local Year Total: Description: Federal Stimulus Flexible STP STIP ID: Federal Stimulus Flexible STP State Local Year Total: Description: Description: Description:	GLTC018 GLTC018 200	Title: Passenger Shelt 41 5 5 5 51 Title: Shop Equipmen	64 9 9 7 7 80 20 3 3 2 25 5 1 1 7 7	52 575 Recipient: 87 12 9 108 Recipient: 1111 15 13 139 Recipient:	Greater Lynchburg 44 10 2 56 Greater Lynchburg	Local Total Funds: Transit Company	52 575 236 36 23 295
Local Year Total: Description: STIP ID: Federal Stimulus Flexible STP State Local Year Total: Description: STIP ID: Federal Stimulus Federal Stimulus Flexible STP State Local Year Total: Description: STIP ID: Federal Stimulus Flexible STP State Local Year Total: Description: STIP ID: Federal Stimulus Flexible STP State Local Year Total: Description: Federal Stimulus Flexible STP Federal Stimulus Flexible STP STIP ID: Federal Stimulus Flexible STP State STIP ID: Federal Stimulus Flexible STP State	GLTC018 GLTC018 200	Title: Passenger Shelt 41 5 5 5 51 Title: Shop Equipmen	64 9 7 80 20 3 2 25 5 1 1 7 3	52 575 Recipient: 87 12 9 108 Recipient: 111 15 13 139 Recipient:	Greater Lynchburg 44 10 2 56 Greater Lynchburg	Transit Company Federal Stimulus Flexible STP State Local Total Funds: Transit Company Federal Stimulus Flexible STP State Local Total Funds: Transit Company Federal Stimulus Flexible STP State Local Total Funds: Transit Company Federal Stimulus Flexible STP State Local Total Funds: Transit Company Federal Stimulus Flexible STP State Local Total Funds: Transit Company Federal Stimulus Flexible STP State State State State State State State State State	52 575 236 36 23 295 295 1311 18 15 164 24
Local Year Total: Description: STIP ID: Federal Stimulus Federal Stimulus Local Year Total: Description: STIP ID: Federal Stimulus Flexible STP State Local Year Total: Description: STIP ID: Federal Stimulus Flexible STP State Local Year Total: Description: STIP ID: Federal Stimulus Flexible STP State Local Year Total: Description: STIP ID: Federal Stimulus Flexible STP State Local Flexible STP State Local Pescription: STIP ID: Federal Stimulus Flexible STP State Local L	GLTC018 GLTC019 GLTC019 GLTC019 21	Title: Passenger Shelt 41 5 5 5 51 Title: Shop Equipmen	64 9 7 80 20 3 2 25 5 1 1 7	52 575 Recipient: 87 12 9 108 Recipient: 111 15 13 139 Recipient:	Greater Lynchburg 44 10 2 56 Greater Lynchburg	Transit Company Federal Stimulus Flexible STP State Local Total Funds: Transit Company Federal Stimulus Flexible STP State Local Total Funds: Transit Company Federal Stimulus Flexible STP State Local Total Funds: Transit Company Federal Stimulus Flexible STP State Local Total Funds:	52 575 - 236 36 23 295 - 131 18 155 164 - 5 1 1 7
Local Year Total: Description: STIP ID: Federal Stimulus Flexible STP State Local Year Total: Description: STIP ID: Federal Stimulus Federal Stimulus Flexible STP State Local Year Total: Description: STIP ID: Federal Stimulus Flexible STP State Local Year Total: Description: STIP ID: Federal Stimulus Flexible STP State Local Year Total: Description: Federal Stimulus Flexible STP Federal Stimulus Flexible STP STIP ID: Federal Stimulus Flexible STP State STIP ID: Federal Stimulus Flexible STP State	GLTC018 GLTC019 GLTC019 GLTC020 GLTC020 74	Title: Passenger Shelt 41 5 5 5 51 Title: Shop Equipmen	64 9 7 80 20 3 2 25 5 1 1 7 3	52 575 Recipient: 87 12 9 108 Recipient: 111 15 13 139 Recipient:	Greater Lynchburg 44 10 2 56 Greater Lynchburg	Transit Company Federal Stimulus Flexible STP State Local Total Funds: Transit Company Federal Stimulus Flexible STP State Local Total Funds: Transit Company Federal Stimulus Flexible STP State Local Total Funds: Transit Company Federal Stimulus Flexible STP State Local Total Funds: Transit Company Federal Stimulus Flexible STP State Local Total Funds: Transit Company Federal Stimulus Flexible STP State State State State State State State State State	52 575 236 36 23 295 131 18 15 164
Local Year Total: Description: STIP ID: Federal Stimulus Flexible STP State Local Year Total: Description: STIP ID: Federal Stimulus Flexible STP State Local Year Total: Description: STIP ID: Federal Stimulus Flexible STP State Local Year Total: Description: STIP ID: Federal Stimulus Flexible STP State Local Year Total: Description: STIP ID: Federal Stimulus Flexible STP State Local Year Total: Description: STIP ID: Federal Stimulus Flexible STP State Local Year Total: Description:	GLTC018 GLTC019 GLTC019 GLTC019 21	Title: Passenger Shelt 41 55 51 Title: Shop Equipmen Title: ADP Hardware Title: Support Vehicle:	64 9 7 80 20 3 3 2 25 5 1 1 1 7 8	52 575 Recipient: 87 12 9 108 Recipient: 111 15 13 139 Recipient:	Greater Lynchburg 44 10 2 56 Greater Lynchburg	Transit Company Federal Stimulus Flexible STP State Local Total Funds: Transit Company Federal Stimulus Flexible STP Flexible STP State Local Total Funds: Flexible STP State Local Total Funds: Transit Company Federal Stimulus Flexible STP State Local Total Funds:	52 575 - 236 36 23 295 - 131 18 155 164 - 5 1 1 7
Local Year Total: Description: Federal Stimulus Flexible STP State Local Year Total: Description: STIP ID: Federal Stimulus Flexible STP State Local Federal Stimulus Flexible STP State Local Year Total: Description: STIP ID: Federal Stimulus Flexible STP State Local Year Total: Description: STIP ID: Federal Stimulus Flexible STP State Local STIP ID: STIP ID: STIP ID: Federal Stimulus Flexible STP State Local	GLTC018 GLTC019 GLTC019 GLTC019 21	Title: Passenger Shelt 41 5 5 5 51 Title: Shop Equipmen	64 9 7 80 20 3 3 2 25 5 1 1 1 7 8	52 575 Recipient: 87 12 9 108 Recipient: 111 15 13 139 Recipient:	Greater Lynchburg 44 10 2 56 Greater Lynchburg	Transit Company Federal Stimulus Flexible STP State Local Total Funds: Transit Company Federal Stimulus Flexible STP Flexible STP State Local Total Funds: Flexible STP State Local Total Funds: Transit Company Federal Stimulus Flexible STP State Local Total Funds:	52 575 - 236 36 23 295 - 131 18 155 164 - 5 1 1 7
Local Year Total: Description: STIP ID: Federal Stimulus Flexible STP State Local Year Total: Description: STIP ID: Federal Stimulus Flexible STP State Local Year Total: Description: STIP ID: Federal Stimulus Flexible STP State Local Year Total: Description: STIP ID: Federal Stimulus Flexible STP State Local Year Total: Description: STIP ID: Federal Stimulus Flexible STP State Local Year Total: Description: STIP ID: Federal Stimulus State Federal Stimulus State STIP ID: Federal Stimulus STIP ID: Federal Stimulus STIP ID: Federal Stimulus STIP ID:	GLTC018 GLTC019 GLTC019 GLTC020 GLTC020 GLTC021 GLTC021	Title: Passenger Shelt 41 55 51 Title: Shop Equipmen Title: ADP Hardware Title: Support Vehicle:	64 9 7 80 20 3 3 2 25 5 1 1 1 7 8	52 575 Recipient: 87 12 9 108 Recipient: 111 15 13 139 Recipient:	Greater Lynchburg 44 10 2 56 Greater Lynchburg	Transit Company Federal Stimulus Flexible STP State Local Total Funds: Fransit Company Federal Stimulus Flexible STP State Local Total Funds:	52 575 236 36 23 295
Local Year Total: Description: STIP ID: Federal Stimulus Flexible STP State Local Year Total: Description: STIP ID: Federal Stimulus Federal Stimulus Federal Stimulus Federal Stimulus Flexible STP State Local Year Total: Description: STIP ID: Federal Stimulus Flexible STP State Local Year Total: Description: STIP ID: Federal Stimulus Flexible STP State Local Year Total: Description: STIP ID: Federal Stimulus Flexible STP State Local Federal Stimulus Federal Stimulus Federal Stimulus Federal Stimulus STIP ID: Federal Stimulus State Local Year Total: Description: STIP ID: Federal Stimulus State Local	GLTC018 GLTC019 GLTC019 GLTC019 GLTC020 GLTC020 GLTC021 GLTC021	Title: Passenger Shelt 41 55 51 Title: Shop Equipmen Title: ADP Hardware Title: Support Vehicle:	64 9 7 80 20 3 3 2 25 5 1 1 1 7 8	52 575 Recipient: 87 12 9 108 Recipient: 111 15 13 139 Recipient:	Greater Lynchburg 44 10 2 56 Greater Lynchburg	Transit Company Federal Stimulus Flexible STP State Local Total Funds: Transit Company Federal Stimulus Flexible STP State Local Total Funds: Transit Company Federal Stimulus Flexible STP State Local Total Funds: Transit Company Federal Stimulus Flexible STP State Local Total Funds: Transit Company Federal Stimulus Flexible STP State Local Total Funds: Transit Company Federal Stimulus Flexible STP State Local Total Funds:	52 575 - 236 36 23 295 - 131 18 15 164 - 5 5 1 1 1 7 - 146 24 24 33 183 183
Local Year Total: Description: STIP ID: Federal Stimulus Flexible STP State Local Year Total: Description: STIP ID: Federal Stimulus Federal Stimulus Federal Stimulus State Local Year Total: Description: STIP ID: Federal Stimulus Flexible STP State Local Year Total: Description: STIP ID: Federal Stimulus Flexible STP State Local Year Total: Description: STIP ID: Federal Stimulus Flexible STP State Local Year Total: Description: STIP ID: Federal Stimulus Flexible STP State Local Flexible STP State Local Flexible STP State Local Flexible STP State Local Year Total: Description:	GLTC018 GLTC019 GLTC019 GLTC020 74	Title: Passenger Shell 41 5 5 51 Title: Shop Equipmen Title: ADP Hardware Title: Support Vehicles Title: Bike Racks, ITS	64 9 7 80 80 1 20 3 2 25 5 1 1 7 7 8 8 6 70	52 575 Recipient: 87 12 9 108 Recipient: 111 15 13 139 Recipient: 29 4 37 Recipient:	Greater Lynchburg	Total Funds: Iransit Company Federal Stimulus Flexible STP State Local Total Funds: Iransit Company Federal Stimulus Flexible STP State Local Total Funds: Iransit Company Federal Stimulus Flexible STP State Local Total Funds: Iransit Company Federal Stimulus Flexible STP State Local Total Funds: Iransit Company Federal Stimulus Flexible STP State Local Total Funds: Iransit Company Federal Stimulus Flexible STP State Local Total Funds: Iransit Company Federal Stimulus State Local Total Funds: Iransit Company Federal Stimulus Local Total Funds:	52 575 236 36 23 295
Local Year Total: Description: STIP ID: Federal Stimulus Federal Stimulus Flexible STP State Local Vear Total: Description: STIP ID: Federal Stimulus Flexible STP State Local Year Total: Description: STIP ID: Federal Stimulus Flexible STP State Local Year Total: Description: STIP ID: Federal Stimulus Flexible STP State Local Year Total: Description: STIP ID: Federal Stimulus Flexible STP State Local Year Total: Description: STIP ID: Federal Stimulus Flexible STP State Local Year Total: Description: STIP ID: Federal Stimulus State Local Year Total: Description: STIP ID: Federal Stimulus State Local Year Total: Description:	GLTC018 GLTC019 GLTC019 GLTC019 GLTC020 GLTC020 GLTC021 GLTC021	Title: Passenger Shelt 41 55 51 Title: Shop Equipmen Title: ADP Hardware Title: Support Vehicle:	64 9 7 80 80 1 20 3 2 25 5 1 1 7 7 8 8 6 70	52 575 Recipient: 87 12 9 108 Recipient: 111 15 13 139 Recipient: 29 4 37 Recipient:	Greater Lynchburg 44 10 2 56 Greater Lynchburg	Transit Company Federal Stimulus Flexible STP State Local Total Funds: Transit Company Federal Stimulus Flexible STP State Local Total Funds: Transit Company Federal Stimulus Flexible STP State Local Total Funds: Transit Company Federal Stimulus Flexible STP State Local Total Funds: Transit Company Federal Stimulus Flexible STP State Local Total Funds:	52 575 - 236 36 23 295 - 131 188 155 164 - 5 1 1 7 7 - 146 24 13 183 183
Local Year Total: Description: STIP ID: Federal Stimulus Flexible STP State Local Year Total: Description: STIP ID: Federal Stimulus Federal Stimulus Federal Stimulus Federal Stimulus Flexible STP State Local Year Total: Description: STIP ID: Federal Stimulus Flexible STP State Local Year Total: Description: STIP ID: Federal Stimulus Flexible STP State Local Year Total: Description: STIP ID: Federal Stimulus Flexible STP State Local Flexible STP State Local Year Total: Description: STIP ID: Federal Stimulus State Local Year Total: Description: STIP ID: Federal Stimulus State Local Federal Stimulus State Local STIP ID: Federal Stimulus State Local Federal Stimulus State Local Federal Stimulus State Local Federal Stimulus Federal	GLTC018 GLTC019 GLTC019 GLTC020 74	Title: Passenger Shell 41 5 5 51 Title: Shop Equipmen Title: ADP Hardware Title: Support Vehicle: Title: Bike Racks, ITS Title: Bike Construction Facility 5,618	64 9 7 80 80 1 20 3 2 25 5 1 1 7 7 8 8 6 70	52 575 Recipient: 87 12 9 108 Recipient: 111 15 13 139 Recipient: 29 4 37 Recipient:	Greater Lynchburg 44 10 2 56 Greater Lynchburg Greater Lynchburg Greater Lynchburg Greater Lynchburg Greater Lynchburg Greater Lynchburg 61 12 3 76 Greater Lynchburg Greater Lynchburg	Transit Company Federal Stimulus Flexible STP State Local Total Funds: Transit Company Federal Stimulus Flexible STP State Local Total Funds: Transit Company Federal Stimulus Flexible STP State Local Total Funds: Transit Company Federal Stimulus Flexible STP State Local Total Funds: Transit Company Federal Stimulus Flexible STP State Local Total Funds: Transit Company Federal Stimulus Flexible STP State Local Total Funds: Transit Company Federal Stimulus Flexible STP Local Total Funds:	52 575 - 236 36 23 295 - 131 18 15 164 - 2 4 24 24 13 183 - 183
Local Year Total: Description: STIP ID: Federal Stimulus Federal Stimulus Flexible STP State Local Vear Total: Description: STIP ID: Federal Stimulus Flexible STP State Local Year Total: Description: STIP ID: Federal Stimulus Flexible STP State Local Year Total: Description: STIP ID: Federal Stimulus Flexible STP State Local Year Total: Description: STIP ID: Federal Stimulus Flexible STP State Local Year Total: Description: STIP ID: Federal Stimulus Flexible STP State Local Year Total: Description: STIP ID: Federal Stimulus State Local Year Total: Description: STIP ID: Federal Stimulus State Local Year Total: Description:	GLTC018 GLTC019 GLTC019 GLTC020 74	Title: Passenger Shell 41 55 51 Title: Shop Equipmen Title: ADP Hardware Title: Support Vehicle: Title: Bike Racks, ITS Title: Bus Construction Facility	64 9 7 80 80 1 20 3 2 25 5 1 1 7 7 8 8 6 70	52 575 Recipient: 87 12 9 108 Recipient: 111 15 13 139 Recipient: 29 4 37 Recipient:	Greater Lynchburg 44 10 2 56 Greater Lynchburg	Transit Company Federal Stimulus Flexible STP State Local Total Funds: Transit Company Federal Stimulus Flexible STP State Local Total Funds: Transit Company Federal Stimulus Flexible STP State Local Total Funds: Transit Company Federal Stimulus Flexible STP State Local Total Funds: Transit Company Federal Stimulus Flexible STP State Local Total Funds:	52 575 236 36 23 295 1311 18 15 164 17 7
Local Year Total: Description: STIP ID: Federal Stimulus Flexible STP State Local Year Total: Description: STIP ID: Federal Stimulus Flexible STP State Local Year Total: Description: STIP ID: Federal Stimulus Federal Stimulus Federal Stimulus Federal Stimulus Federal Stimulus Flexible STP State Local Year Total: Description: STIP ID: Federal Stimulus Flexible STP State Local Year Total: Description: STIP ID: Federal Stimulus Flexible STP State Local Year Total: Description: STIP ID: Federal Stimulus State Local Year Total: The State Federal Stimulus State Local Federal Stimulus State Local Federal Stimulus State Local Year Total: The State State Local Year Total:	GLTC018 GLTC019 GLTC019 GLTC020 74	Title: Passenger Shelt 41 55 51 Title: Shop Equipmen Title: ADP Hardware Title: Support Vehicle: Title: Bike Racks, ITS Title: Bus Construction Facility 5,618 730	64 9 7 80 80 1 20 3 2 25 5 1 1 7 7 8 8 6 70	52 575 Recipient: 87 12 9 108 Recipient: 111 15 13 139 Recipient: 29 4 37 Recipient:	Greater Lynchburg 61 12 3 76 Greater Lynchburg Greater Lynchburg	Transit Company Federal Stimulus Flexible STP State Local Total Funds: Transit Company Federal Stimulus Flexible STP Flex	52 575 - 236 36 23 295 - 131 18 15 164 - 5 5 1 1 7 - 146 24 13 183 183
Local Year Total: Description: STIP ID: Federal Stimulus Federal Stimulus Flexible STP State Local Year Total: Description: STIP ID: Federal Stimulus Flexible STP State Local Year Total: Description: STIP ID: Federal Stimulus Flexible STP State Local Year Total: Description: STIP ID: Federal Stimulus Flexible STP State Local Year Total: Description: STIP ID: Federal Stimulus Flexible STP State Local Flexible STP State Local Federal Stimulus Flexible STP State Local Federal Stimulus STIP ID: Federal Stimulus STIP ID: Federal Stimulus State Local Year Total: Description: STIP ID: Flexible STP State Local Year Total: Description:	GLTC018 GLTC019 GLTC019 21	Title: Passenger Shelt 41 5 5 51 Title: Shop Equipmen Title: ADP Hardware Title: Support Vehicle:	64 9 7 80 80 1 20 3 2 25 5 1 1 7 7 8 8 6 70	52 575 Recipient: 87 12 9 108 Recipient: 111 15 13 139 Recipient: 29 4 37 Recipient:	Greater Lynchburg 44 10 25 56 Greater Lynchburg	Total Funds: Federal Stimulus Flexible STP State Local Total Funds: Fransit Company Federal Stimulus Flexible STP State Local Total Funds: Fransit Company Federal Stimulus Flexible STP State Local Total Funds: Fransit Company Federal Stimulus Flexible STP State Local Total Funds: Fransit Company Federal Stimulus Flexible STP State Local Total Funds: Fransit Company Federal Stimulus Flexible STP State Local Total Funds: Fransit Company Federal Stimulus Flexible STP Federal Stimulus Flexible STP Federal Stimulus Flexible STP Flexible STP State Local Total Funds:	52 575 - 236 36 23 295 - 131 18 15 164 - 5 5 1 1 7 - 146 24 13 183 183
Local Year Total: Description: STIP ID: Federal Stimulus Flexible STP State Local Year Total: Description: STIP ID: Federal Stimulus Flexible STP State Local Year Total: Description: STIP ID: Federal Stimulus Fiexible STP State Local Year Total: Description: STIP ID: Federal Stimulus Federal Stimulus Federal Stimulus Fiexible STP State Local Year Total: Description: STIP ID: Federal Stimulus State Local Year Total: Description: STIP ID: Federal Stimulus State Local Year Total: Description: STIP ID: Federal Stimulus State Local Year Total: Description: STIP ID: Flexible STP State Local Year Total: Description:	GLTC018 GLTC019 GLTC019 GLTC020 74	Title: Passenger Shell 41 5 5 51 Title: Shop Equipmen Title: ADP Hardware Title: Support Vehicles Title: Bike Racks, ITS Title: Bus Construction Facility 5,618 730 674 7,022 Title: Radios	64 9 7 80 80 1 20 3 2 25 5 1 1 7 7 8 8 6 70	52 575 Recipient: 87 12 9 108 Recipient: 111 15 13 139 Recipient: 29 4 37 Recipient:	Greater Lynchburg 61 12 3 76 Greater Lynchburg Greater Lynchburg	Transit Company Federal Stimulus Flavible STP State Local Total Funds: Transit Company Federal Stimulus Flexible STP State Local Total Funds: Transit Company Federal Stimulus Flexible STP State Local Total Funds: Transit Company Federal Stimulus Flexible STP State Local Total Funds: Transit Company Federal Stimulus Flexible STP State Local Total Funds: Transit Company Federal Stimulus Flexible STP State Local Total Funds: Transit Company Federal Stimulus Flexible STP State Local Total Funds: Transit Company Federal Stimulus State Local Total Funds:	52 575 - 236 36 23 295 - 131 18 15 164 - 5 5 1 1 1 7 - 146 24 13 183 - 183 - 183 - 183
Local Year Total: Description: STIP ID: Federal Stimulus Flexible STP State Local Year Total: Description: STIP ID: Federal Stimulus Federal Stimulus Federal Stimulus Federal Stimulus Federal Stimulus Federal Stimulus Flexible STP State Local Year Total: Description: STIP ID: Federal Stimulus Flexible STP State Local Year Total: Description: STIP ID: Federal Stimulus Flexible STP State Local Year Total: Description: STIP ID: Federal Stimulus Flexible STP State Local Federal Stimulus State Local Year Total: Description: STIP ID: Flexible STP State Local State Local Flexible STP State Local STIP ID: Flexible STP State Local Flexible STP State Local Flexible STP Flexible STP Flexible STP Flexible STP Flexible STP Flexible STP	GLTC018 GLTC019 GLTC019 21	Title: Passenger Shell 41 5 5 51 Title: Shop Equipmen Title: ADP Hardware Title: Bike Racks, ITS Title: Bike Racks, ITS Title: Bike Racks, ITS Title: Title: Bike Racks, ITS Title: Title: Bike Racks, ITS	64 9 7 80 80 1 20 3 2 25 5 1 1 7 7 8 8 6 70	52 575 Recipient: 87 12 9 108 Recipient: 111 15 13 139 Recipient: 29 4 37 Recipient:	Greater Lynchburg 44 10 25 56 Greater Lynchburg	Transit Company Federal Stimulus Flexible STP State Local Total Funds: Transit Company Federal Stimulus Flexible STP State Local Total Funds: Transit Company Federal Stimulus Flexible STP State Local Total Funds: Transit Company Federal Stimulus Flexible STP State Local Total Funds: Transit Company Federal Stimulus Flexible STP State Local Total Funds: Transit Company Federal Stimulus Flexible STP State Local Total Funds: Transit Company Federal Stimulus State Local Total Funds: Transit Company Federal Stimulus State Local Total Funds: Transit Company Federal Stimulus State Local Total Funds:	52 575 - 236 36 23 295 - 131 18 15 164 - 5 5 1 1 1 7 - 146 24 13 183 183 - 1 1 14 1 1 1 1 1 1 1 1 1 1 1 1 1 1 1 1 1 1 1
Local Year Total: Description: STIP ID: Federal Stimulus Flexible STP State Local Year Total: Description: STIP ID: Federal Stimulus Flexible STP State Local Year Total: Description: STIP ID: Federal Stimulus Flexible STP State Local Year Total: Description: STIP ID: Federal Stimulus Flexible STP State Local Year Total: Description: STIP ID: Federal Stimulus Flexible STP State Local Year Total: Description: STIP ID: Federal Stimulus Flexible STP State Local Year Total: Description: STIP ID: Federal Stimulus Federal Stimulus State Local Year Total: Description: STIP ID: Federal Stimulus State Local Year Total: Description: STIP ID: Flexible STP State Local Year Total: Description: STIP ID: Flexible STP State Local Year Total: Description: STIP ID: Flexible STP State Local	GLTC018 GLTC019 GLTC019 21	Title: Passenger Shelt 41 55 51 Title: Shop Equipmen Title: ADP Hardware Title: Support Vehicle: Title: Bus Construction Facility 5.618 730 6742 Title: Radios 144 19 17	64 9 7 80 80 1 20 3 2 25 5 1 1 7 7 8 8 6 70	52 575 Recipient: 87 12 9 108 Recipient: 111 15 13 139 Recipient: 29 4 37 Recipient:	Greater Lynchburg 44 10 2 56 Greater Lynchburg Greater Lynchburg Greater Lynchburg 61 12 3 76 Greater Lynchburg Greater Lynchburg	Transit Company Federal Stimulus Flexible STP Flexible ST	52 575 236 36 23 295 131 18 15 164 17 7 146 24 13 183 183 183 183
Local Year Total: Description: STIP ID: Federal Stimulus Flexible STP State Local Year Total: Description: STIP ID: Federal Stimulus Federal Stimulus Flexible STP State Local Year Total: Description: STIP ID: Federal Stimulus Federal Stimulus Federal Stimulus Federal Stimulus Federal Stimulus Federal Stimulus State Local Year Total: Description: STIP ID: Federal Stimulus Federal Stimulus Federal Stimulus State Local Year Total: Description: STIP ID: Federal Stimulus State Local Year Total: Description: STIP ID: Federal Stimulus State Local Year Total: Description: STIP ID: Flexible STP State Local Year Total: Description: STIP ID: Flexible STP State Local Flexible STP State Local Year Total: Description: STIP ID: Flexible STP State Local Flexible STP State Local Flexible STP Flexible STP Flexible STP Flexible STP State	GLTC018 GLTC019 GLTC019 21	Title: Passenger Shell 41 5 5 51 Title: Shop Equipmen Title: ADP Hardware Title: Bike Racks, ITS Title: Bike Racks, ITS Title: Bike Racks, ITS Title: Title: Bike Racks, ITS Title: Title: Bike Racks, ITS	64 9 7 80 80 1 20 3 2 25 5 1 1 7 7 8 8 6 70	52 575 Recipient: 87 12 9 108 Recipient: 111 15 13 139 Recipient: 29 4 37 Recipient:	Greater Lynchburg 44 10 2 56 Greater Lynchburg Greater Lynchburg Greater Lynchburg 61 12 3 76 Greater Lynchburg Greater Lynchburg	Transit Company Federal Stimulus Flexible STP State Local Total Funds: Transit Company Federal Stimulus Flexible STP State Local Total Funds: Transit Company Federal Stimulus Flexible STP State Local Total Funds: Transit Company Federal Stimulus Flexible STP State Local Total Funds: Transit Company Federal Stimulus Flexible STP State Local Total Funds: Transit Company Federal Stimulus Flexible STP State Local Total Funds: Transit Company Federal Stimulus State Local Total Funds: Transit Company Federal Stimulus State Local Total Funds: Transit Company Federal Stimulus State Local Total Funds:	52 575 - 236 36 33 295 - 131 131 181 15 164 - 24 24 24 24 24 24 33 183 - 1 - 1 - 1 - 1 - 1 - 1 - 1 - 1

Flexible STP	GLTC028	Title: Rehabilitate/Reb	build Buses 280	Recipient:	Greater Lynchburg	Flexible STP	7-
State	-	14	96	67	13	State	19
Local Year Total:	-	3 85	24 400	17 420	3 80	Local Total Funds:	98
Description:	-	65	400	420	80	Total Fullus.	91
TID ID:	CLTC020	Title: ADD Coftwore		Desirient	Creater I mehburn	Transit Commons	
Flexible STP	GLTC029	Title: ADP Software	50	Recipient:	Greater Lynchburg	Flexible STP	
State	-		7			State	
Local Year Total:	-	_	6 63	_	_	Local Total Funds:	
escription:	-				-		
TIP ID:	GLTC030	Title: Fare Collection (Fareboxes)	Equipment	Recipient:	Greater Lynchburg	Transit Company	
Flexible STP State	_		55 8			Flexible STP State	į.
Local	-		6			Local	
Year Total:	-	-	69	-	-	Total Funds:	
escription: TIP ID:	GLTC031	Title: Purchase Surve	illance/Security	Recipient:	Greater Lynchburg	Transit Company	
Flexible STP	I	Equipment	56			Flexible STP	
State	-		8			State	
Local	-		6			Local	
Year Total: escription:	-	•	70	-	-	Total Funds:	
TIP ID: FTA 5310	ACVA001	Title: Paratransit Vehi 54	cles	Recipient:	The ARC of Central	FTA 5310	
State	-					State	
Local Year Total:	-	14 68	-	-	-	Local Total Funds:	
escription:			L.				
TIP ID: FTA 5310	CVCS001	Title: Paratransit Vehi	cles 32	Recipient: 64	Horizon Behavioral	Health FTA 5310	
State	-					State	
Local Year Total:	-	_	8 40	16 80	-	Local Total Funds:	1
escription:				30	·		
TIP ID:	CAAA001	Title: New Freedom		Recipient:	Central Va Area Age	ency on Aging	
New Freedom	80	29	44	44	Community and any ange	New Freedom	1
State	74	27	42	35 9		State	1
Local Revenues	- 3	1	-	1		Local Revenues	
Year Total: escription:	157	57	89	89	-	Total Funds:	2
occupacii.							
TIP ID:	CAAA002	Title: Paratransit Vehi	cles		Central Va Area Age		
TIP ID: FTA 5310	CAAA002 288	Title: Paratransit Vehi	160	Recipient:	Central Va Area Age	FTA 5310	4
FTA 5310 State Local Year Total:			160 40 200			FTA 5310 State Local	1 6
FTA 5310 State Local Year Total: escription: Sreater Lynchburg ransit Company	288 - 72	86 22 108 FY 2012	160 40 200 FY 2013	100 25 125	139 35 174 FY 2015	FTA 5310 State Local Total Funds:	1 6 2012-2015
FTA 5310 State Local Year Total: escription:	288 - 72 360	22 108	40 200	25 125	139 35 174	FTA 5310 State Local Total Funds:	1 6 2012-2015
FTA 5310 State Local Year Total: escription: Sreater Lynchburg ransit Company FTA 5307	288 - 72 360	86 22 108 FY 2012	160 40 200 FY 2013	100 25 125	139 35 174 FY 2015	FTA 5310 State Local Total Funds: Total FY 2 FTA 5307	1 6 2012-2015
TIP ID: FTA 5310 State Local Year Total: Sescription: FTA 5307 FTA 5307 FTA 5311 FTA 5311	288 - 72 360	FY 2012 1,843	FY 2013	100 25 125 125 FY 2014 1,980	139 35 174 FY 2015 2,034	FTA 5310 State Local Total Funds: Total FY: FTA 5307 FTA 5309 FTA 5310 FTA 5311	1 6 2012-2015
TIP ID: FTA 5310 State Local Year Total: sescription: FTA 5300 FTA 5310 FTA 5311 FTA 5311 FTA 5314 JARC	Previous Funding	FY 2012 1,843	160 40 200 FY 2013 1,845 	FY 2014 1,980	139 35 174 FY 2015 2,034 - - -	FTA 5310 State Local Total Funds: Total FY: FTA 5307 FTA 5309 FTA 5310 FTA 5311 FTA 5314 JARC	2012-2015
FTA 5310 State Local Year Total: Sescription: Sreater Lynchburg ransit Company FTA 5307 FTA 5309 FTA 5310 FTA 5311 FTA 5314 JARC Federal Simulor	288 - 72 360	FY 2012 1,843	FY 2013	100 25 125 125 FY 2014 1,980	139 35 174 FY 2015 2,034	FTA 5310 State Local Total Funds: Total FY: FTA 5307 FTA 5309 FTA 5311 FTA 5314 JARC Federal Stimulus	1 6 2012-2015
TIP ID: FTA 5310 State Local Year Total: Sescription: FTA 5307 FTA 5307 FTA 5307 FTA 5311 FTA 5311 FTA 5311 FTA 5311 FTA 5311 FTA 5314 JARC Federal Stimulus TIGGER Other Federal	288 - 72 360 Previous Funding - 3,950	FY 2012 1,843	FY 2013 FY 2013	FY 2014 FY 2014	139 35 174 FY 2015 	FTA 5310 State Local Total Funds: Total FY FTA 5307 FTA 5309 FTA 5311 FTA 5311 FTA 5311 FTA 5311 FTA 5311 GFRA 5311 GFRA 5311 FTA 5310 JARC Federal Stimulus TIGGER Other Federal	1 6 6 2012-2015 7,7
FTA 5310 State Local Year Total: escription: FTA 5307 FTA 5307 FTA 5307 FTA 5311 FTA 5311 FTA 5314 JARC Federal Stimulus TIGGER Other Federal	Previous Funding	FY 2012 FY 2012 1,843 2,036	FY 2013 1,845 1,614	FY 2014 1,980 1,321	139 35 174 FY 2015 2,034 	FTA 5310 State Local Total Funds: Total FY: FTA 5309 FTA 5310 FTA 5311 FTA 5314 JARC Federal Stimulus TiGGER Other Federal State	2012-2015 7,7
TIP ID: FTA 5310 State Local Year Total: Sescription: FTA 5307 FTA 5307 FTA 5307 FTA 5311 FTA 5311 FTA 5311 FTA 5311 FTA 5311 FTA 5314 JARC Federal Stimulus TIGGER Other Federal	288 - 72 360 Previous Funding - 3,950	FY 2012 1,843	FY 2013 FY 2013	FY 2014 FY 2014	139 35 174 FY 2015 	FTA 5310 State Local Total Funds: Total FY FTA 5307 FTA 5309 FTA 5311 FTA 5311 FTA 5311 FTA 5311 FTA 5311 GFRA 5311 GFRA 5311 FTA 5310 JARC Federal Stimulus TIGGER Other Federal	2012-2015 7,7
TIP ID: FTA 5310 State Local Year Total: escription: FTA 5309 FTA 5309 FTA 5311 FTA 5311 FTA 5311 FTA 5311 FTA 5311 FTA 5314 JARC Federal Stimulus TiGGER Other Federal State Local Revenues Equity Bonus	288 - 72 360 Previous Funding - 3,950	FY 2012 1,843 2,036 3,597 1,228	FY 2013 FY 2013 1,845 1,614 2,727 1,391	FY 2014 1,980	FY 2015 FY 2015 2,034 5,420 3,502 1,259	FTA 5310 State Local Total Funds: Total FY: FTA 5307 FTA 5307 FTA 5311 FTA	2012-2015 7,7 10,3 12,6 5,0
TIP ID: FTA 5310 State Local Year Total: escription: FTA 5307 FTA 5307 FTA 5307 FTA 5310 FTA 5311 FTA 5314 FTA 5314 FOR FED FED FTA 5310 FED FED FTA 5310 FTA 53	Previous Funding	FY 2012 1,843 2,036 3,597 1,228 - 6,617	FY 2013 FY 2013 1,845 1,614 2,727 1,391 - 883	FY 2014 1,980 1,321 2,809 1,135 1,525	FY 2015 2,034 5,420 3,502 1,259 - 6,693	FTA 5310 State Local Total Fy: FTA 5309 FTA 5310 FTA 5311 FTA 5314 JARC Federal Stimulus Federal Stimulus Federal Revenues	2012-2015 7,1 10,3 12,6 5,6
FIP ID: FTA 5310 State Local Year Total: escription: FTA 5307 FTA 5307 FTA 5307 FTA 5310 FTA 5311 FTA 5314 JARC Federal Simulos TIGGER Other Federal State Local Revenues Equity Bonus Flexible STP	288 - 72 360 Previous Funding - 3,950	FY 2012 1,843 2,036 3,597 1,228	FY 2013 FY 2013 1,845 1,614 2,727 1,391	FY 2014 1,980	FY 2015 FY 2015 2,034 5,420 3,502 1,259	FTA 5310 State Local Total Funds: Total FY: FTA 5307 FTA 5309 FTA 5311 FTA 5314 JARC Cher Federal Stimulus TIGGER Local Revenues Equity Bonus Flexible STP	10.3 2012-2015 7,7 10.3 12.6 5.6
TIP ID: FTA 5310 State Local Year Total: escription: FTA 5309 FTA 5309 FTA 5310 FTA 5311 FTA 5311 FTA 5314 JARC Federal Stimulus Tidese Other Federal State Local Revenues Flexible STP New Freedom Trotals Freedom Trotals	288	FY 2012 1,843 2,036 3,597 1,228 - 6,617 - 15,321	FY 2013 FY 2013 1,845 1,614 2,727 1,391 - 883 - 8,460	FY 2014 1,980	FY 2015 FY 2015 2,034 5,420 3,502 1,259 - 6,693	FTA 5310 State Local Total Funds: Total FY: FTA 5309 FTA 5310 FTA 5311 FTA 5311 FTA 5311 FTA 5314 JARC Federal Stimulus TIGGER Cother Federal State Local Revenues Equity Bonus Flexible STP New Freedom	10.3 10.3 12.6 5.0 15.7
TIP ID: FTA 5310 State Local Year Total: escription: FTA 5309 FTA 5309 FTA 5310 FTA 5311 FTA 5311 FTA 5314 JARC Federal Stimulus Tidese Other Federal State Local Revenues Flexible STP New Freedom Trotals Freedom Trotals	Previous Funding	FY 2012 1,843 2,036 3,597 1,228 - 6,617	FY 2013 FY 2013 1,845 1,614 2,727 1,391 - 883	FY 2014 1,980 1,321 2,809 1,135 1,525	FY 2015 2,034 5,420 3,502 1,259 - 6,693	FTA 5310 State Local Total Funds: Total FY: FTA 5307 FTA 5309 FTA 5311 FTA 5314 JARC Cher Federal Stimulus TIGGER Local Revenues Equity Bonus Flexible STP	10.3 10.3 12.6 5.0 15.7
FIA 5310 State Local Year Total: sescription: FIA 5307 FIA 5307 FIA 5307 FIA 5307 FIA 5310 FIA 5311 FIA 5311 FIA 5311 FIA 5311 FIA 5312 FIA 5312 FIA 5310 FIA 5300 FIA 5300 FIA 5307 FIA 5309	288	FY 2012 1,843 1,843	FY 2013 1,845	FY 2014 FY 2014 1,980 1,321 2,809 1,135 - 1,525 - 8,770 FY 2014	FY 2015 FY 2015 2,034	FTA 5310 Total FY: FTA 5309 FTA 5311 FTA 5314 FTA 5315 FTA 5315 FTA 5316 FERE FERE FERE FERE FERE FERE FERE FERE	2012-2015 7,7 10,0 12,6 5,6 15,7 51,4
FIA 5310 State Local Year Total: sscription: FIA 5307 FIA 5307 FIA 5307 FIA 5307 FIA 5310 FIA 5311 FIA 5314 JARC Federal Simulus TIGGER Other Federal State Local State Local FIA 5310 FIA 5309 FIA 5309 FIA 5309 FIA 5309 FIA 5310 FIA 5311	288	FY 2012 1,843	FY 2013 FY 2013 1,845 1,614 2,727 1,391 - 883 - 8,460 FY 2013	FY 2014 1,980 1,321 2,809 1,135 1,525 8,770	FY 2015 FY 2015 2,034 5,420 3,502 1,259 6,693 18,908 FY 2015	FTA 5310 State Local Total Fy. FTA 5307 FTA 5307 FTA 5307 FTA 5307 FTA 5309 FTA 5311 FTA 5309 FTA 5307 FTA 5307 FTA 5307 FTA 5307 FTA 5309 FTA 5307 FTA 5309 FTA 5307 FTA 5309 FTA 5311	2012-2015 7,7 10,0 12,6 5,6 15,7 51,4
FIA 5310 State Local Year Total: escription: FIA 5307 FIA 5307 FIA 5307 FIA 5311 FIA 5311 FIA 5314 FIA 5311	288	FY 2012 1,843 1,843 1,00 1	FY 2013 FY 2013 1,845 1,614 2,727 1,391 8,460 FY 2013 FY 2013 FY 2013	FY 2014 FY 2014 1,980 1,321 2,809 1,135 - 1,525 8,770 FY 2014	FY 2015 FY 2015 2,034	FTA 5310 State Local Total FY. Total FY. FTA 5307 FTA 5310 FTA 5311 FTA 5307 FTA 5311	2012-2015 7,7 10,0 12,6 5,6 15,7 51,4
FIA 5310 State Local Year Total: escription: FIA 5307 FI	288	FY 2012 1,843	FY 2013 FY 2013 FY 2013 1,845	FY 2014 FY 2014 1,980 1,321 2,809 1,135 - 1,525 - 8,770 FY 2014	FY 2015 FY 2015 2,034	FTA 5310 State Local Total Fy: FTA 5309 FTA 5310 FTA 5311 FTA 5314 JARC Cher Federal Stimulus Equity Bonus Flexible STP New Freedom Total Fy: FTA 5309 FTA 5310 FTA 5311 FTA 5309 FTA 5300 FTA 5300 FTA 5310 FTA 5301 FTA 5301 FTA 5311 FTA 5314 JARC Federal Stimulus	2012-2015 7,7 10,2 12,6 5,0 15,7 51,4
FIRE S100 State Local Year Total: escription: Sreater Lynchburg ransit Company FTA 5307 FTA 5307 FTA 5311 FTA	288	FY 2012 FY 2012 1,843 2,036 3,597 1,228 - 6,617 - 15,321 FY 2012	FY 2013 FY 2013 1,845	FY 2014 1,980	FY 2015 FY 2015 2,034 5,420 3,502 1,259 6,693 18,908 FY 2015	FTA 5310 State Local Total Fy.: FTA 5307 FTA 5311 FTA 5310 FTA 5307	2012-2015 7,7 10,2 12,6 5,0 15,7 51,4
FIA 5310 State Local Year Total: escription: Fra 5310 Fra 5300 Fra 5310 Fra 5310 Fra 5311 Fra 5314 Fra 5316 Fra 5310 Fra 5310 Fra 5310 Fra 5311 Fr	288 - 72 360 Previous Funding - 3,950	FY 2012 1,843	FY 2013	FY 2014 1,980 1,321 2,809 1,135 1,525 8,770 FY 2014	FY 2015 FY 2015 2,034 5,420 3,502 1,259 18,908 FY 2015	FTA 5310 State Local Total FY. FTA 5307 FTA 5311 FTA 5311 FTA 5311 FTA 5314 State Local Federal Stimulus TidgER Concertification FTA 5310 FTA 5307 FTA 5307 FTA 5307 FTA 5307 FTA 5307 FTA 5310 FTA 5310 FTA 5311 FTA 5314 JARC Federal Stimulus TidgER Other Federal TidgER Other Federal	10.3 2012-2015 7.7 10.3 12.6 5.6 15,7 51,4
TIP ID: FTA 5310 State Local Year Total: escription: Fra 5307 FTA 5307 FTA 5307 FTA 5311 FTA 5311 FTA 5311 FTA 5314 FTA 5316 FTA 5310 FTA 5310 FTA 5310 FTA 5314	288 - 72 360 Previous Funding - 3,950	FY 2012 1,843	FY 2013 FY 2013 1,845	FY 2014 1,980 1,321 2,809 1,135 1,525 8,770 FY 2014	FY 2015 FY 2015 2,034 5,420 3,502 1,259 18,908 FY 2015	FTA 5310 State Local Total FV FTA 5307 FTA 5307 FTA 5307 FTA 5311 FTA 5314 JARC Cher Federal State Local Revenues Flexible STP New Freedom Total FY FTA 5307 FTA 5300 FTA 5310	10.3 2012-2015 7.7 10.3 12.6 5.6 15,7 51,4
FIA 5310 State Local Year Total: escription: Frasit Company FTA 5307 FTA 5307 FTA 5307 FTA 5307 FTA 5310 FTA 5311 FTA 5314 JARC Federal Simulus Tieger Local Revenues Equity Bonus Fiexbles Tieger Frasit Company FTA 5310 FTA 5311 FTA 5311 FTA 5314 JARC Federal Simulus Frester Tieger Frasit Company FTA 5309 FTA 5310 FTA 5310 FTA 5310 FTA 5310 FTA 5311 FTA 5314 JARC Federal Simulus Frederal Simulus Frederal Simulus Frederal Simulus Frederal State Local Revenues Federal Frasit Frasi	288 - 72 360 Previous Funding - 3,950	FY 2012 1,843	FY 2013	FY 2014 FY 2014 1,980	FY 2015 FY 2015 2,034 5,420 3,502 1,259 18,908 FY 2015	FTA 5310 State Local Total FY. FTA 5307 FTA 5307 FTA 5307 FTA 5311 FTA 5311 FTA 5311 FTA 5311 State Local Revenues Equity Bonus FTA 5307 FTA 5309 FTA 5310 FTA 5310 FTA 5310 FTA 5310 FTA 5307 FTA 5307 FTA 5307 FTA 5308 FTA 5307 FTA 5308 FTA 5307 FTA 5308 FTA 5307 FTA 5307 FTA 5307 FTA 5307 FTA 5308 FTA 5307 FTA 5308 FTA 5307 FTA 5308 FTA 5310 FTA 5310 FTA 5310 FTA 5311 STA 5314 JARC Other Federal Local Revenues Equity Bonus FTA 5314 FTA 531	10,3 2012-2015 7,7 10,3 12,6 5,0 15,7 51,4
TIP ID: FTA 5310 State Local Year Total: escription: FTA 5307 FTA 5307 FTA 5307 FTA 5311 FTA 5311 FTA 5311 FTA 5314	288 - 72 360 Previous Funding - 3,950	FY 2012 1,843	FY 2013 FY 2013 1,845	FY 2014 FY 2014 1,980	FY 2015 FY 2015 2,034 5,420 3,502 1,259 6,693 18,908 FY 2015	FTA 5310 State Local Total Fy. FTA 5307 FTA 5309 FTA 5311 FTA 5311 FTA 5314 Green State Local Revenues Fewines Fewines Fix 5307 FTA 5309 FTA 5309 FTA 5310 FTA 5311 FTA 5314 FTA 5314 FTA 5315 FTA 5307 FTA 5309 FTA 5310 FTA 5310 FTA 5310 FTA 5311 FTA 5314 F	2012-2015 7,7 10,3 12,6 5,6 15,7 2012-2015
TIP ID: FTA 5310 State Local Year Total: escription: FTA 5307 FTA 5307 FTA 5307 FTA 5307 FTA 5310 FTA 5311 FTA 5314 FTA 5314 FTA 5314 FTA 5314 FTA 5315 FTA 5316 FTA 5316 FTA 5317 F	288 - 72 360 Previous Funding - 3,950	FY 2012 1,843	FY 2013 FY 2013 1,845	FY 2014 1,980 1,321 2,809 1,135 1,525 8,770 FY 2014	FY 2015 FY 2015 2,034 2,034 3,502 1,259 6,693 18,908 FY 2015	FTA 5310 State Local Total FY. FTA 5307 FTA 5307 FTA 5307 FTA 5311 FTA 5310 FTA 5307 FTA 5309 FTA 5300 FTA 5300 FTA 5310 FTA 5310 FTA 5310 FTA 5310 FTA 5310 FTA 5311 FTA 5314 JARC Federal Stimulus TIGGER Other Federal JARC Federal Stimulus TIGGER Other Federal State Local	10.3 10.3 12.6 5.0 15.7 2012-2015
TIP ID: FTA 5310 State Local Year Total: escription: Fra 5307 FTA 5307	288 - 72 360 Previous Funding - 3,950	FY 2012 FY 2012 1,843	FY 2013 FY 2013 1,845	FY 2014 1,980 1,132 1,25 1,321 1,321 2,809 1,135 1,525 8,770 FY 2014	FY 2015 FY 2015 2,034	FTA 5310 State Local Total FY. FTA 5307 FTA 5307 FTA 5307 FTA 5307 FTA 5311 FTA 5311 FTA 5311 FTA 5311 FTA 5311 State Local Revenues Equity Bonus Flexible STP New Freedom Total FY. FTA 5307 FTA 5307 FTA 5307 FTA 5307 FTA 5307 FTA 5308 FTA 5307 FTA 5308 FTA 5307	10.3 10.3 12.6 5.0 15.7 2012-2015
FIFE DISTRIBUTION STATE OF THE ASSIGNMENT OF THE	288 - 72 360 Previous Funding - 3,950	FY 2012 1,843	FY 2013 FY 2013 1,845	FY 2014 1,980 1,321 1,321 1,321 1,325 1,325 1,325 1,325 1,326 1,326 1,327	FY 2015 FY 2015 2,034	FTA 5310 State Local Total Fy. FTA 5307 FTA 5307 FTA 5307 FTA 5309 FTA 5311 FTA 5311 FTA 5311 FTA 5309	10,3 12,6 5,0,0 15,7 51,4 2012-2015
FIA 5310	288 - 72 360 Previous Funding - 3,950	FY 2012 FY 2012 1,843	FY 2013 FY 2013 1,845	FY 2014 1,980 1,132 1,25 1,321 1,321 2,809 1,135 1,525 8,770 FY 2014	FY 2015 FY 2015 2,034	FTA 5310 State Local Total FY. FTA 5307 FTA 5307 FTA 5307 FTA 5307 FTA 5308 FTA 5310 FTA 5307 FTA 5309 FTA 5309 FTA 5300 FTA 5307 FTA 5309 FTA 5300 FTA 5300 FTA 5300 FTA 5310 FTA 5300 FTA 5307 FTA 5300 FTA 5300 FTA 5300 FTA 5307 FTA 5300 FTA 5307 FTA 5307 FTA 5300 FTA 5307 FTA 5300 FTA 5307 FTA 5300 FTA 5307 FTA 5300 FTA 5300 FTA 5307 FTA 5300 FTA 5311	10,2 2012-2015 7,7 10,2 12,6 5,0 15,7 51,4 2012-2015
FIA 5310 State Local Year Total: escription: Fra 5310 Sreater Lynchburg ansit Company Fra 5307 Fra 5307 Fra 5307 Fra 5310 Fra 5311	288 - 72 360 Previous Funding - 3,950	FY 2012 1,843	FY 2013 FY 2013	FY 2014 FY 2014 1,980 1,321 1,321 1,321 1,325 1,321 1,325 1,321 1,325 1,321 1,325 1,321 1,325 1,321 1,325 1,321 1,325 1,321 1,325 1,321 1,325 1,321 1,325 1,321 1,321 1,325 1,321 1,325 1,321	FY 2015 FY 2015 2,034	FTA 5310 State Local Total FY. Total FY. FTA 5307 FTA 5309 FTA 5310 FTA 5311 FTA 5314 FTA 5314 FTA 5314 FTA 5314 FTA 5316 FTA 5316 FTA 5316 FTA 5316 FTA 5317 FTA 5318 FTA 5316 FTA 5316 FTA 5316 FTA 5317 FTA 5318 FTA 5316 FTA 5317 FTA 5317 FTA 5318 FTA 5318 FTA 5317 FTA 5307 FTA 5311 FTA 5311	10,3 12,6 5,0,0 15,7 51,4 2012-2015
FIA 5310 State Local Year Total: escription: Fra 5307 Fra 5307 Fra 5307 Fra 5307 Fra 5307 Fra 5307 Fra 5301 Fra 5311 Fra 5309 Fra 5311	288 - 72 360 Previous Funding - 3,950	FY 2012 FY 2012 1,843	FY 2013 FY 2013 1,845	FY 2014 1,980	FY 2015 FY 2015 2,034	FTA 5310 State Local Total FY. FTA 5307 FTA 5307 FTA 5307 FTA 5307 FTA 5308 FTA 5310 FTA 5307 FTA 5309 FTA 5309 FTA 5300 FTA 5307 FTA 5309 FTA 5300 FTA 5300 FTA 5300 FTA 5310 FTA 5300 FTA 5307 FTA 5300 FTA 5300 FTA 5300 FTA 5307 FTA 5300 FTA 5307 FTA 5307 FTA 5300 FTA 5307 FTA 5300 FTA 5307 FTA 5300 FTA 5307 FTA 5300 FTA 5300 FTA 5307 FTA 5300 FTA 5311	10.3 10.3 12.6 5.0 15.7
ITP ID: FTA 5310 State Local Year Total: escription: FTA 5307 FTA 5307 FTA 5307 FTA 5311 FTA 5311 FTA 5311 FTA 5314 FTA 5314 FTA 5315 FTA 5310 FTA 5311 FTA 5314 FTA 5314 FTA 5314 FTA 5317 FTA 5307 FTA 5310 FTA 5310 FTA 5310 FTA 5311	288 - 72 360 Previous Funding - 3,950	86 22 108 FY 2012 1,843 2,036 3,597 1,228 6,617 15,321 FY 2012	FY 2013 FY 2013 1,845	FY 2014 1,980 1,132 1,2809 1,135 1,525 8,770 FY 2014	FY 2015 FY 2015 2,034 2,034 3,502 1,259 6,693 18,908 FY 2015 174 FY 2015 174 FY 2015	FTA 5310 State Local Total FV. FTA 5307 FTA 5307 FTA 5307 FTA 5311 FTA 5311 FTA 5311 FTA 5311 FTA 5314 FTA 5316 FTA 5307 FTA 5307 FTA 5309 FTA 5310 FTA 5307 FTA 5309 FTA 5300 FTA 5310 FTA 5310 FTA 5310 FTA 5314 FTA 5314 FTA 5314 FTA 5315 FTA 5307 FTA 5309 FTA 5309 FTA 5309 FTA 5310 FTA 5311	10,2 2012-2015 7,7 10,2 12,6 5,0 15,7 51,4 2012-2015
FITA 5310 State Local Year Total: escription: FITA 5310 FITA 5307 FITA 5307 FITA 5307 FITA 5311 FITA 5314	288 - 72 360 Previous Funding - 3,950	86 22 108 FY 2012 1,843	FY 2013	FY 2014 FY 2014 1,980 1,321 2,809 1,135 1,525 8,770 FY 2014	139 35 174 FY 2015 2,034	FTA 5310 State Local Total FY. FTA 5307 FTA 5309 FTA 5311 FTA 5314 FTA 5314 FTA 5309 FTA 5309 FTA 5310 FTA 5309 FTA 5310 FTA 5309 FTA 5310 FTA 5309 FTA 5310 FTA 5310 FTA 5310 FTA 5310 FTA 5311 FTA 5314 FTA 5311 FTA 5311 FTA 5309 FTA 5310 FTA 5309 FTA 5310 FTA 5310 FTA 5310 FTA 5311 FTA 5314	10,2 2012-2015 7,7 10,2 12,6 5,0 15,7 51,4 2012-2015
FIA 5310 State Local Year Total: escription: Freater Lynchburg ansit Company FTA 5307 FTA 5307 FTA 5307 FTA 5310 FTA 5311 FTA 5314 JARC Federal Simulus Tieger Freedom Free	288 - 72 360 Previous Funding - 3,950	FY 2012 FY 2012 1,843	FY 2013 FY 2013 1,845	FY 2014 1,980 1,321 1,321 1,321 1,321 1,325 1,525 8,770 FY 2014	FY 2015 FY 2015 2,034	FTA 5310 State Local Total Funds: Total FY: FTA 5307 FTA 5309 FTA 5311 FTA 5311 FTA 5311 FTA 5309 FTA 5309 FTA 5310 FTA 5309 FTA 5310 FTA 5311 FTA 5309 FTA 5311 FTA 5309 FTA 5311 FTA 5309 FTA 5311 FTA 5309 FTA 5311 FT	10,3 12,6 5,0,0 15,7 51,4 2012-2015
FIA 5310 State Local Year Total: scription: FIA 5310 State Local Year Total: scription: FIA 5307 FIA 5307 FIA 5307 FIA 5307 FIA 5311 FIA 5314 JARC Federal Stimulus Fieurible STP New Freedom Totals FIA 5307 FIA 5310 FIA 5311 FIA 5310 FIA 5311 FIA 5314 FI	288 - 72 360 Previous Funding - 3,950	FY 2012 1,843 1,843	FY 2013 FY 2013 1,845	FY 2014 1,980 1,135 1,525 8,770 FY 2014	FY 2015 FY 2015 2,034	FTA 5310 State Local Total FY. FTA 5307 FTA 5307 FTA 5311 FTA 5307 FTA 5307 FTA 5309 FTA 5310 FTA 5311 FTA 5314 JARC Total FY 2012-2015 FTA 5310 FTA 5310 FTA 5310 FTA 5310 FTA 5311 FTA 5314 JARC Total FY 2012-2015 FTA 5310 FTA 5310 FTA 5311 FTA 5314 JARC Other Federal State Local Other Federal	10,3 10,3 12,6 5,0 15,7 51,4 4
FIFE DESTRICTION AND STATE OF THE STATE OF T	288 - 72 360 Previous Funding - 3,950	FY 2012 FY 2012 1,843	FY 2013 FY 2013 1,845	FY 2014 1,980 1,321 1,321 1,321 1,321 1,325 1,525 8,770 FY 2014	FY 2015 FY 2015 2,034	FTA 5310 State Local Total Funds: Total FY: FTA 5307 FTA 5309 FTA 5311 FTA 5311 FTA 5311 FTA 5309 FTA 5309 FTA 5310 FTA 5309 FTA 5310 FTA 5311 FTA 5309 FTA 5311 FTA 5309 FTA 5311 FTA 5309 FTA 5311 FTA 5309 FTA 5311 FT	10,3 10,3 12,6 5,0 15,7 51,4 4

Central VA							
Community							
Service	Previous Funding	FY 2012	FY 2013	FY 2014	FY 2015	Total FY 2012-2015	
FTA 5307	-	-	-	-	-	FTA 5307	-
FTA 5309	-	-	-	-	-	FTA 5309	-
FTA 5310	-	-	32	64	-	FTA 5310	96
FTA 5311	-	-	-	-	-	FTA 5311	-
FTA 5314	-	-	-		-	FTA 5314	-
JARC	-	-	-	-	-	JARC	-
Federal Stimulus	-	-	-	-	-	Federal Stimulus	-
TIGGER	-	-	-		-	TIGGER	-
Other Federal	-	-	-	-	-	Other Federal	-
State	-	-	-	-	-	State	-
Local		-	8	16	-	Local	24
Revenues	-	-	-	-	-	Revenues	-
Equity Bonus	-	-	-		-	Equity Bonus	-
Flexible STP	-	-	-	-	-	Flexible STP	-
New Freedom	-	-	-	,	-	New Freedom	-
Totals	-	-	40	80	-		120

Lynchburg MPO	Previous Funding	FY 2012	FY 2013	FY 2014	FY 2015	Total FY	2012-2015
FTA 5307		1,843	1,845	1,980	2,034	FTA 5307	7,702
FTA 5309	3,950	-	-	-	-	FTA 5309	-
FTA 5310	288	140	192	164	139	FTA 5310	635
FTA 5311					-	FTA 5311	-
FTA 5314	-				-	FTA 5314	-
JARC					-	JARC	-
Federal Stimulus	4,672	-	-	-	-	Federal Stimulus	-
TIGGER	-	-	-	-	-	TIGGER	-
Other Federal					-	Other Federal	-
State	1,993	2,063	1,656	1,356	5,420	State	10,495
Local	269	3,634	2,778	2,859	3,537	Local	12,808
Revenues		1,228	1,391	1,136	1,259	Revenues	5,014
Equity Bonus	-	•		-	-	Equity Bonus	-
Flexible STP	4,506	6,617	883	1,525	6,693	Flexible STP	15,718
New Freedom	80	29	44	44		New Freedom	117
Totals	15,758	15,554	8,789	9,064	19,082	_	52,489

AIRPORT PROJECTS GRANT FUND: SUMMARY OF APPROPRIATIONS

RESOURCES	FY 2012	FY 2013	FY 2014	FY 2015	FY 2016
Federal Aviation Administration Virginia Department of Aviation General Obligation Bond Proceeds	\$1,757,500	\$997,500 52,500	\$760,000	\$1,140,000	140,000 485,000
TOTAL ESTIMATED RESOURCES PROPOSED PROJECTS	\$1,850,000	\$1,050,000	8800,000	\$1,200,000	\$625,000
Mid-Field General Aviation Development Area Terminal Apron Rehabilitation, Phase I Terminal Apron Rehabilitation, Phase II Airfield Pavement Rehabilitation Projects Air Traffic Control Tower Replacement, Phase I T-Hangar Construction, Phase II	\$800,000 1,050,000	1,050,000	800,000	1,200,000	625,000
TOTAL PROPOSED PROJECTS	\$1.850,000	\$1,050,000	\$800,000	\$1,200,000	\$625,000

AIRPORT PROJECTS GRANT FUND: FINANCING PLAN

AIRPORT CAPITAL PROJECTS FUND – FINANCING PLAN - This summary demonstrates projected expenditure cash flows for each Fiscal Year along with the expected sources of funding.

	FY 2012	FY 2013	FY 2014	FY 2015	FY 2016
RESOURCES					
Federal Aviation Administration	\$1,757,500	\$997,500	\$760,000	\$1,140,000	
Virginia Department of Aviation General Obligation Bond Proceeds	92,500	52,500	40,000	000'09	140,000 485,000
TOTAL ESTIMATED RESOURCES	\$1,850,000	\$1,050,000	\$800,000	\$1,200,000	\$625,000
CASH EI OW DEOLIDEMENTS					
CASH FLOW NEQUINEMENTS					
FY 2012-2016 CIP Projects	\$1,850,000	\$1,050,000	\$800,000	\$1,200,000	\$625,000
TOTAL CASH FLOW REQUIREMENTS	\$1,850,000	\$1,050,000	\$800,000	\$1,200,000	\$625,000

APPENDIX A:

PROJECTS BY GROUPING

Appendix A

Projects by Grouping

Lynchburg MPO

Construction : Bridge Rehabilitation/Replacement/Reconstruction

System	UPC	Jurisdiction / Name / Description	Street(Route)	Estimate
Primary	77301	Amherst County	0029	\$5,629,652
		RTE 29 - NBL BRIDGE REPLACEMI	ENT & APPROACHES OVER BUFFALO RV	
		FROM: 0.192 MILES SOUTH BUFFA	ALO RIVER TO: 0.189 MILES NORTH BUFFALO RIVER (0.3810 MI)	
Secondary	1028	Amherst	UNION HILL ROAD (0659)	\$7,287,250
		RTE 659 - RECONSTRUCTION AND	BRIDGE OVER RUTLEDGE CREEK	
		FROM: ROUTE 606 TO: 0.0636 M W	/EST NORFOLK SOUTHERN RAILWAY (1.0202 MI)	
Secondary	6555	Amherst County	CEDAR GATE ROAD (0652)	\$4,386,382
		RTE 652 - RECONSTRUCTION & BI	RIDGE OVER GRAHAM CR (#6048)	
		FROM: 0.008 MILE EAST ROUTE 14	401 TO: 0.233 MILE EAST ROUTE 675 SOUTH (1.6670 MI)	
Secondary	97711	Bedford County	0621	\$1,167,427
		Bridge Replacement on Rte 621 over	lvy Creek (Fed ID 2707)	
		FROM: 0.40 Rte 1240 TO: .025 Rte 8	384 (0.2500 MI)	
Secondary	17994	Bedford County	COFFEE ROAD (0644)	\$2,717,489
		RTE 644 - BRIDGE REPLACEMENT	OVER ELK CREEK	
		FROM: 0.072 MILE WEST ROUTE 6	65 SOUTH TO: 0.123 MILE EAST ROUTE 665 NORTH (0.2350 MI)	
Secondary	51916	Bedford County	GOODE ROAD (0668)	\$1,851,887
		RTE 668 - APPROACHES & BRIDGI	E OVER NORFOLK SOUTHERN RAILROAD	
		FROM: ROUTE 702/ PROPHET RD	TO: ROUTE 840/ PILGRIM RD (0.3500 MI)	
Secondary	92766	Lynchburg District-wide		\$3,961,744
		ARRA Lynchburg District Design Buil	d Culvert Rehabilitation	
Urban	78594	Lynchburg	RIVERMONT AVE. (0501)	\$3,762,848
		RTE 501 - BRIDGE REHABILITATIO	N	
		BRIDGE OVER BLACKWATER CRE	EK (0.2500 MI)	

Construction: Rail

System	UPC	Jurisdiction / Name / Description	Street(Route)	Estimate
Secondary	81094	Campbell County	0729	\$175,101
		RTE 729 - INSTALL FLASHING LIG	HTS & GATES-DOT# 470-422N	
		0.19 MILES WEST ROUTE 501		
Secondary	86532	Campbell County	DRUMMER STREET (0886)	\$233,830
		RT 886 - Install Flashing Lights and	Gates	
		.08 MI W of RT 24		
Secondary	86533	Campbell County	EAST FERRY RD. (0701)	\$218,208
		RT 701 - Install Flashing Lights and	Gates	
		93 FT W of Rt 501		

Lynchburg MPO

Construction: Rail

System	UPC	Jurisdiction / Name / Description	Street(Route)	Estimate		
Secondary	86529	Campbell County	POOR HOUSE RD. (0680)	\$165,356		
		RT 680 - Install Flashing Lights and	Gates			
		.10 MI E OF RT 501				
Urban	93197	Lynchburg	FOREST BROOK RD. (0000)	\$221,452		
		Forest Brook Rd Install Flashing Lights and Gates				
		FROM: .46 MI S Of Old Forest Rd T	O: at NSRR Crossing#468343C			

Construction : Safety/ITS/Operational Improvements

Estimate	C Jurisdiction / Name / Description Street(Route)	UPC	System
\$0	9 Statewide	81509	Miscellaneous
	PROJECTS IMPROVEMENTS GRANTS FOR SRTS PROGRAM		
	Funding identified to be obligated statewide as projects are identified	04055	NA'
\$200,000	5 Lynchburg District-wide 0000	81355	Miscellaneous
	HSIP DISTRICTWIDE ROADWAY SAFETY ASSESSMENT		
	VARIOUS LOCATIONS		
\$0	3 Lynchburg District-wide 0000	86673	Miscellaneous
	HSIP District-wide High Risk Rural Roads Lynchburg		
	HSIP District-wide High Risk Rural Roads Lynchburg		
\$0	3 Salem District-wide 0000	81423	Miscellaneous
	DISTRICTWIDE TRAFFIC SIGNALS AND ITS - SALEM		
	FY07 HSIP PROJECT		
\$225,000	4 Statewide 0000	93174	Miscellaneous
	SafetyAnalyst Project		
	FROM: various TO: various		
\$65,390	2 Campbell County VILLAGE HIGHWAY (0024)	86542	Miscellaneous
	ROUTE 24 - CONSTRUCT SIDEWALK - RUSTBURG		
	FROM: 0.14 Mi. East Rte 501 E. Int. TO: 0.24 Mi. East Rte 501 E. Int. (0.1000 MI)		
\$0	9 Lynchburg District-wide 9999	99619	Miscellaneous
	REGIONAL GUARDRAIL CONTRACT - LYNCHBURG DISTRICT		
	FROM: Various TO: Various		
\$1,399,612	2 Lynchburg RICHMOND HIGHWAY	94632	Primary
	RTE 460 AND RTE 29 NO PLAN PROJECT		
	FROM: ROUTE 501 CAMPBELL AVE TO: ROUTE 29 MONACAN PARKWAY (1.6680 MI)		
\$187,628	3 Lynchburg District-wide	80753	Primary
	INSTALL GUARDRAIL @ VARIOUS LOCATIONS ON THE PRIMARY SYSTEM		
	VARIOUS ROUTES		
\$0	7 Lynchburg District-wide 0000	81357	Primary
	HSIP DISTRICTWIDE RUMBLE STRIPS - LYNCHBURG		
	VARIOUS LOCATIONS		

Lynchburg MPO

Construction: Safety/ITS/Operational Improvements

System	UPC	Jurisdiction / Name / Description	Street(Route)	Estimate
Primary	92577	Lynchburg District-wide	0000	\$298,103
		Raised Pavement Markers 2		
Primary	71757	Campbell County	0024	\$81,260
		RTE 24 - EXTEND SIDEWALK & INS	STALL CROSSWALK AT POST OFFICE	
		FROM: ROUTE 800 (TALLYHO ROA	AD) TO: ROUTE 460 (RICHMOND HIGHWAY)	
Primary	71760	Campbell County	VILLAGE HIGHWAY (0024)	\$405,335
		RTE 24 - INSTALL CROSSWALK AT	FROUTE 615 & EXTEND SIDEWALK	
		FROM: ROUTE 615 TO: ROUTE 948	88 (RUSTBURG HIGH SCHOOL) (0.2000 MI)	
Primary	95532	Campbell County	US 460 - RICHMOND HIGHWAY (0460)	\$1,037,717
		Widen Shoulders and Install Edgeline	e Rumble Strips on US 460	
		FROM: 0.48 Mi. E. Route 681 Sunbu	rst Road TO: SCL Lynchburg (5.2000 MI)	
Primary	86541	Lynchburg	F906-LIBERTY UNIVERSITY DR ; F907-LIBERTY MTN DR (0460)	\$430,666
		INSTALL PEDESTRIAN SAFETY FE	NCE OVER ROUTE 460	
		FROM: 0.17 Mile W. of Rte F-906/F-	907 Int. TO: 0.08 Mile N. of Rte F-906/F-907 Int. (0.2500 MI)	
Primary	95511	Lynchburg	US 460 - RICHMOND HIGHWAY (0460)	\$1,165,760
		Widen Shoulders and Install Edgeline	e Rumble Strips on US 460	
		FROM: SCL Lynchburg TO: Route 5	01 Campbell Ave (3.8300 MI)	
Primary	97177	Lynchburg	RICHMOND HIGHWAY (0460)	\$111,202
		Traffic Signal Modification Plan		
		FROM: Concord Turnpike TO: Conco	ord Turnpike Int.	
Primary	99234	Lynchburg District-wide	VARIOUS ROUTES (9999)	\$7,123,745
		District Wide Auxiliary Turn Lanes or	Various Primary Routes	
		FROM: Various Routes TO: Various	Routes	
Primary	99620	Lynchburg District-wide	VARIOUS (9999)	\$5,415,235
		Districtwide Guardrail Upgrades		
		FROM: Various TO: Various		
Secondary	55485	Bedford County	THOMAS JEFFERSON (0811)	\$2,866,790
		RTE 811 - CENTER TURN LANE BE	TW. RTE 622 NORTH & RTE 661	
		FROM: 0.21 MILE NORTH ROUTE 6	661 TO: 0.16 MILE SOUTH ROUTE 622 (0.5390 MI)	
Secondary	5542	Campbell County	LYNBROOK ROAD (0622)	\$11,360,104
		RTE 622 - RECONSTRUCTION		
		FROM: ROUTE 683 TO: ROUTE 29	(2.5300 MI)	
Secondary	98909	Lynchburg District-wide	9999	\$100,000
		HRRR Segment - Lynchburg District	wide Sign	
		FROM: Various TO: Various (2.0780	MI)	
Urban	86544	Lynchburg	0163	\$599,000
		Intersection Improvement- Lakeside/	Park/Memorial	
		FROM: Intersection Lakeside/ TO: Pa	ark/Memorial	

Lynchburg MPO

Construction: Safety/ITS/Operational Improvements

System	UPC	Jurisdiction / Name / Description	Street(Route)	Estimate
Urban	87145	Lynchburg	GREENVIEW DRIVE	\$2,193,459
		Widen Greenview Drive from 2 to 4 l	Lanes	
		FROM: Hermitage Road TO: 0.22 m	i. South of Leesville Road (0.4500 MI)	
Urban	16604	Lynchburg	LAKESIDE DRIVE (0221)	\$6,267,084
		RTE 221 - INTERSECTION IMPROV	VEMENTS.	
		FROM: 0.250 MILE WEST INT. ROL	JTE 501 TO: 1.150 MILE EAST INT. ROUTE 501 (1.4000 MI)	
Urban	8759	Lynchburg	MIDTOWN CONN.	\$24,487,643
		MIDTOWN CONNECTOR - NEW 2-	LANE, W/ FLUSH MED., C&G,S/W.	
		FROM: INT. RTE. 29 BUS. TO: INT.	MEMORIAL AVE. (1.0200 MI)	
		U000-118-V09, PRC		

Construction: Transportation Enhancement/Byway/Non-Traditional

System	UPC	Jurisdiction / Name / Description	Street(Route)	Estimate
Enhancement	72657	Amherst County	RIVERWALK TRAIL	\$2,355,743
		RIVER WALK TRAIL EXTENSION - AI	MHERST COUNTY GREENWAY	
		FROM: Intersection of Route 1005 and	park entrance TO: 6000' downstream (1.1360 MI)	
Enhancement	81091	Lynchburg		\$462,500
		DANIEL'S HILL HISTORIC STREET P	RESERVATION	
		FROM: REPAIR AND INSTALLATION HANDICAP RAMPS IN DANIEL'S HILL	OF STREET PAVERS; REPAIR OF SIDEWALK TO: AND CONSTRU	ICTION OF
Primary	72360	Lynchburg District-wide		\$55,022
		FY05 WILDFLOWER -LYNCHBURG D	DISTRICT WILDFLOWER MANAGEMENT	
		VARIOUS LOCATIONS ON VARIOUS	ROUTES	
Primary	76845	Lynchburg District-wide		\$49,187
		FY06 WILDFLOWER - LYNCHBURG I	DISTRICT MANAGEMENT PROJECT	
		VARIOUS LOCATIONS ON VARIOUS	ROUTES	
Urban	93809	Lynchburg		\$300,000
		Kemper Street Amtrack Station, Phase	IV-Exterior Reno, C-504	

Maintenance : Preventive Maintenance and System Preservation

System	UPC	Jurisdiction / Name / Description	Street(Route)	Estimate
Miscellaneous	T4152	Statewide	SOPS	\$0
		PREVENTATIVE MAINTENANCE AND	SYSTEMS OPERATIONS	
	Funding Identified to be Obligated Statewide as Projects are Identified			

Maintenance: Preventive Maintenance for Bridges

	System	UPC	Jurisdiction / Name / Description	Street(Route)	Estimate
Ī	Miscellaneous	T3748		SOPS	\$0
			BRIDGE SAFETY INSPECTION REHA	BILITATION AND RECONSTRUCTION	
_	Funding Identified to be Obligated Statewide as Projects are Identified				
_			•		

Lynchburg MPO

Maintenance : Traffic and Safety Operations

System	UPC Jurisdiction / Name / Description	Street(Route)	Estimate
Miscellaneous	T3746	SOPS	\$0
TRAFFIC AND SAFETY OPERATIONS Funding Identified to be Obligated Statewide as Projects are Identified.			

APPENDIX B:

RESOLUTION OF ADOPTION AND STATEMENT OF CERTIFICATION



RESOLUTION OF THE CENTRAL VIRGINIA METROPOLITAN PLANNING ORGANIZATION TO ADOPT THE CENTRAL VIRGINIA TRANSPORTATION IMPROVEMENT PROGRAM FISCAL YEARS 2012 - 2015

WHEREAS, the *Transportation Improvement Program* is required to be submitted to the Virginia Department of Transportation for inclusion in the State Transportation Improvement Program;

WHEREAS, inclusion of transportation projects in the *Transportation Improvement Program* is a condition of federal participation in the funding of that project;

WHEREAS, the *Transportation Improvement Program* has been prepared to initiate review by the Central Virginia Metropolitan Planning Organization of proposed transportation improvements for fiscal years 2012 – 2015;

WHEREAS, the Transportation Technical Committee has reviewed this document and has recommended that the Central Virginia Metropolitan Planning Organization forward the *Transportation Improvement Program* to the Virginia Department of Transportation for inclusion in the State Transportation Improvement Program;

NOW THEREFORE, BE IT RESOLVED THAT, the Central Virginia Metropolitan Planning Organization, in regular session, does hereby duly adopt the Central Virginia Transportation Improvement Program Fiscal Years 2012-2015.

Adopted, this 21st day of April, 2011 by the Central Virginia Metropolitan Planning Organization.

ATTESTED BY:

CERTIFIED BY:

Gary F. Christle, Secretary

Central Virginia Metropolitan Planning

Planning Organization

Joan Foster, Chairman Central Virginia Metropolitan

Organization



STATEMENT OF CERTIFICATION LYNCHBURG URBANIZED AREA

The Central Virginia Metropolitan Planning Organization (MPO) and the Virginia Department of Transportation (VDOT) hereby certify that the transportation planning process conducted within the Central Virginia Metropolitan Study Area by its agents and/or representatives, and funded under the latest Unified Planning Work Program (UPWP), is addressing the major issues facing the area and is being carried out in conformance with all applicable requirements of:

- 1) 23 U.S.C. 134, 49 U.S.C. 5303, and this subpart;
- 2) Title VI of the Civil Rights Act of 1964, as amended (42 U.S.C. 2000d-1) and 49 CFR part 21;
- 3) 49 U.S.C. 5332, prohibiting discrimination on the basis of race, color, creed, national origin, sex, or age in employment or business opportunity;
- 4) Section 1101 (b) or the SAFETEA-LU (Pub. L. 109-59) and 49 CFR part 26 regarding the involvement of disadvantaged business enterprises in USDOT funded projects;
- 5) 23 CFR part 230, regarding the implementation of an equal employment opportunity program on Federal and Federal-aid highway construction contracts;
- The provisions of the Americans with Disabilities of 1990 (42 U.S.C. 12101 et seq.) and 49 CFR parts 27, 37, and 38;
- 7) The Older Americans Act, as amended (42 U.S.C. 6101), prohibiting discrimination on the basis of age in programs or activities receiving Federal financial assistance;
- 8) Section 324 of title 23 U.S.C. regarding the prohibition of discrimination based on gender; and
- 9) Section 504 of the Rehabilitation Act of 1973 (29 U.S.C. 794) and 49 CFR part 27 regarding discrimination against individuals with disabilities.

By:

CENTRAL VIRGINIA
METROPOLITAN PLANNING
ORGANIZATION

By:

Gary F. Christie, Secretary

Date:

Date:

CENTRAL VIRGINIA
METROPOLITAN PLANNING
ORGANIZATION

VIRGINIA DEPARTMENT OF
PRANSPORTATION

Date:

Date: